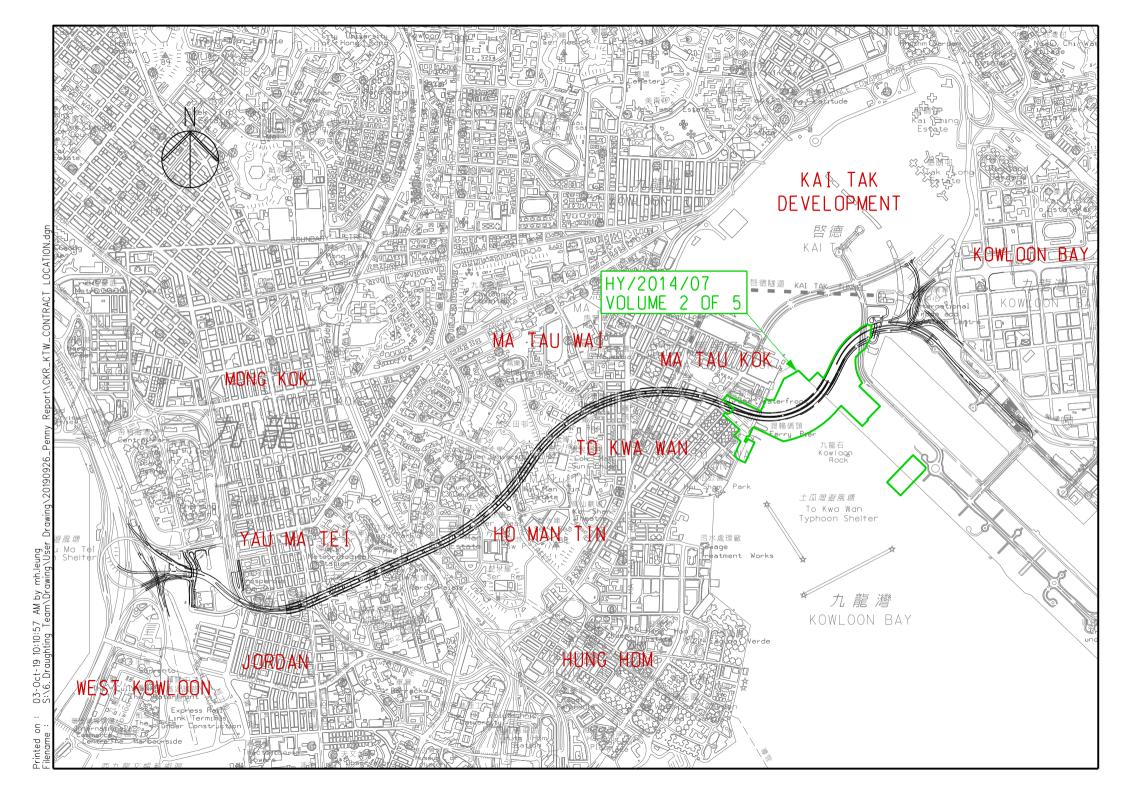
Vol. 2 of 5 FEP-01/457/2013/C Central Kowloon Route Kai Tak West Contract No. HY/2014/07 July 2020







Environmental Permit No. EP-457/2013/C

Central Kowloon Route

Independent Environmental Checker Verification

Works Contract:	Kai Tak West (HY/2014/07)
Reference Document/Plan	
Document/Plan to be Certified/ Verified:	Monthly EM&A Report No.28 (July 2020)
Date of Report:	August 2020 (Rev. 0)
Date received by IEC:	10 August 2020

Reference EP Condition

Works Contract:

Environmental Permit Condition: 3.4

Submission of Monthly EM&A Report of the Project

Four hard copies and one electronic copy of monthly EM&A Report shall be submitted to the 3.4 Director within 2 weeks after the end of each reporting month throughout the entire construction period. The EM&A Reports shall include a summary of all non-compliance. The submissions shall be certified by the ET Leader and verified by the IEC as complying with the requirements as set out in the EM&A Manual before submission to the Director. Additional copies of the submission shall be provided to the Director upon request by the Director.

IEC Verification

Mondy 20.

I hereby verify that the above referenced document/plan complies with the above referenced condition of EP-457/2013/C and FEP-01/457/2013/C.

Ms Mandy To Date: 11 August 2020

Independent Environmental Checker

Our ref: 0436942_IEC Verification Cert_KTW_Monthly EM&A Rpt No.28.docx



Gammon Construction Limited

Central Kowloon Route

Works Contract HY/2014/07 – Central Kowloon Route – Kai Tak West

Monthly EM&A Report for July 2020

[August 2020]

	Name	Signature
Prepared & Checked:	Ray Cheng	M
Reviewed, Approved & Certified:	Y T Tang	Caltolia

Version: 0		Date:	11 August 2020
------------	--	-------	----------------

Disclaimer

This Environmental Monitoring and Audit Report is prepared for Gammon Construction Limited and is given for its sole benefit in relation to and pursuant to Contract HY/2014/07 and may not be disclosed to, quoted to or relied upon by any person other than Gammon Construction Limited without our prior written consent. No person (other than Gammon Construction Limited into whose possession a copy of this report comes may rely on this plan without our express written consent and Gammon Construction Limited may not rely on it for any purpose other than as described above.

AECOM Asia Co. Ltd.

15/F, Grand Central Plaza, Tower 1, 138 Shatin Rural Committee Road, Shatin, NT, Hong Kong Tel: (852) 3922 9000 Fax: (852) 2317 7609 www.aecom.com

Table of Contents

		Page
EXEC	CUTIVE SUMMARY	1
1	INTRODUCTION	3
1.1 1.2	Purpose of the ReportReport Structure	
2	PROJECT INFORMATION	4
2.1 2.2 2.3 2.4 2.5	BackgroundSite Description	5 6
3	ENVIRONMENTAL MONITORING REQUIREMENTS	8
3.1 3.2 3.3	Construction Dust Monitoring Construction Noise Monitoring Landscape and Visual	11
4	IMPLEMENTATION STATUS OF ENVIRONMENTAL MITIGATION MEASURES	13
5	MONITORING RESULTS	14
5.1 5.2 5.3 5.4	Construction Dust MonitoringRegular Construction Noise MonitoringWaste ManagementLandscape and Visual	14 15
6	ENVIRONMENTAL SITE INSPECTION AND AUDIT	16
6.2 6.3 6.4 6.5	Summary of Monitoring ExceedancesSummary of Environmental Non-ComplianceSummary of Environmental ComplaintsSummary of Environmental Summon and Successful Prosecutions	17 17
7	FUTURE KEY ISSUES	19
7.1 7.2 7.3	Construction Programme for the Next Three Month	19
8	CONCLUSIONS AND RECOMMENDATIONS	20
8.1 8.2	Conclusions	

List of Tables

Table 2.1	Construction Activities in the reporting month	5
Table 2.2	Contact Information of Key Personnel	6
Table 2.3	Status of Environmental Licenses, Notifications and Permits	7
Table 3.1	Air Quality Monitoring Equipment	
Table 3.2	Location of Construction Dust Monitoring Station	8
Table 3.3	Noise Monitoring Parameters, Frequency and Duration	
Table 3.4	Noise Monitoring Equipment for Regular Noise Monitoring	
Table 3.5	Noise Monitoring Stations during Construction Phase	11
Table 3.6	Noise Monitoring Parameters, Frequency and Duration	
Table 4.1	Status of Required Submission under Environmental Permit	13
Table 5.1	Summary of 24-hour TSP Monitoring Result in the Reporting Period	
Table 5.2	Summary of 1-hour TSP Monitoring Result in the Reporting Period	14
Table 5.3	Summary of Construction Noise Monitoring Results in the Reporting Period	14
Table 6.1	Observations and Recommendations of Site Audit	16
Table 7.1	Construction Activities in the coming three month	19

List of Figures

Figure 1.1 Site Layout Plan

Figure 3.1 Location of Air Quality Monitoring Station
Figure 3.2 Locations of Noise Monitoring Station

List of Appendices

Appendix A	Construction Programme
Appendix B	Project Organization Structure
Appendix C	Implementation Schedule of Environmental Mitigation Measures
Appendix D	Summary of Action and Limit Levels
Appendix E	Calibration Certificates of Equipment
Appendix F	EM&A Monitoring Schedules
Appendix G	Air Quality Monitoring Results and their Graphical Presentations
Appendix H	Noise Monitoring Results and their Graphical Presentations
Appendix I	Event and Action Plan
Appendix J	Cumulative Statistics on Complaints, Notification of Summons and Successful
	Prosecutions
Appendix K	Monthly Summary Waste Flow Table

AECOM Asia Co. Ltd. ii August 2020

EXECUTIVE SUMMARY

Central Kowloon Route – Kai Tak West (CKR-KTW; Contract No. HY/2014/07) (hereafter called "the Project") covers part of the construction of the Central Kowloon Route (CKR).

The Project comprises the follow works:

- 50x30m access shaft with noise enclosure at Ma Tau Kok (MTK);
- 100m long cut-and-cover (C&C) tunnel at MTK;
- Demolition and re-provisioning of MTK Public Pier;
- 160m long underwater tunnel (UWT) (Stage 1);
- 210m long UWT (Stage 2);
- 60m long C&C tunnel at Kai Tak;
- 130m long depressed road and 200m long underpass at Kai Tak;
- 390m long underground tunnel ventilation adit at Kai Tak;
- · Seawall demolition and construction of new landing steps; and
- Barging Point enclosure and conveyor system.

The EM&A programme commenced on 4 April 2018. The impact EM&A for the Project includes air quality and noise monitoring.

This is the twenty-eighth monthly EM&A Report presenting the EM&A works carried out during the period between 1 and 31 July 2020. As informed by the Contractor, major activities in the reporting period were:

Locations	Site Activities		
Kai Tak	 Excavation and ELS installation at cut & cover tunnel and depressed road; Construction of New Right of Way; Temporary Grouting; Casting tunnel base slab and wall at Underpass and ventilation adit; Backfilling at Underpass 		
Ma Tau Kok	 TTM implementation; Pipe piling works for cut and cover tunnel; Rock Excavation; Shotcreting at the Access Shaft; Laying of lighting ducts; Excavation at Covered Walkway 		
Kowloon Bay	 Excavation for Stage 1 underwater tunnel; S5 Truss fabrication and installation; Temporary Grouting; Concrete packing between wailing and CPP Wall 		
Barging Point	Barging point operation (Spoil Disposal)		

Breaches of Action and Limit Levels for Air Quality

All 24-hour TSP result was below the Action and Limit Levels at all monitoring locations in the reporting month.

All 1-hour TSP result was below the Action and Limit Levels at all monitoring locations in the reporting month.

AECOM Asia Co. Ltd. 1 August 2020

Breaches of Action and Limit Levels for Noise

Regular Noise Monitoring

Three (3) noise-related complaints were received in the reporting month. Based on the investigation results from two finalized investigation reports, the noise nuisance from the construction site was minimized with the proper implementation of mitigation measures during the non-restricted hour and complied with the condition of valid Construction Noise Permit during the restricted hour. However, the latest complaint is under investigation and will be reported in next reporting period. Therefore, three action levels of construction noise were triggered, and the two investigation reports were finalized on 31 July and 6 August 2020.

No exceedance of Limit Level of noise was recorded in the reporting month.

Complaint, Notification of Summons and Successful Prosecution

Three (3) complaints received by Highway Department, Government Hotline 1823 and Environmental Protection Department for noise and referred to the Contractor on 20 and 21 July, 28 July and 30 July 2020 respectively for complaint investigation, the investigation reports for complaint received by Highway Department and Government Hotline 1823 were finalized on 31 July and 6 August 2020. However, the latest complaint is under investigation and will be reported in next reporting period.

No notification of summons and successful prosecution were received in the reporting month.

Reporting Changes

There was no reporting change in the reporting month.

Future Key Issues

Key issues to be considered in the next three months included:

Locations	Site Activities
Kai Tak	Base slab and wall, roof slab construction at cut & cover, underpass and depressed road;
	Backfilling works and ELS removal at cut & cover, underpass and depressed road;
	Dismantle of working platform;
	ELS removal at Underpass
Ma Tau Kok	TTM implementation;
	Rock excavation;
	Pipe piling works for cut and cover tunnel;
	Fresh water pipe installation works;
	Constrcution of MTK east wall;
	Constrcution of traffic deck;
	Covered walkway construction
Kowloon Bay	Excavation for stage 1 underwater tunnel;
	S6 ELS installation;
	Temporary Grouting;
	Backfilling and ELS removal works;
	Blinding layer, base slab and wall construction;
	Removal of gas pipe line
Barging Point	Barging point operation (Spoil Disposal)

Potential environmental impacts arising from the above construction activities are mainly associated with construction dust, construction noise, water pollution control, and waste management.

AECOM Asia Co. Ltd. 2 August 2020

1 INTRODUCTION

Gammon Construction Limited was commissioned by the Highways Department as the Civil Contractor for Works Contract HY/2014/07. AECOM Asia Company Limited (AECOM) was appointed by Gammon Construction Limited as the Environmental Team (ET) to undertake the Environmental Monitoring and Audit (EM&A) programme during construction phase of the Project.

1.1 Purpose of the Report

1.1.1 This is the twenty-eighth monthly EM&A Report which summarizes the impact monitoring results and audit findings for the Project during the reporting period between 1 and 31 July 2020.

1.2 Report Structure

- 1.2.1 This monthly EM&A Report is organized as follows:
 - Section 1: Introduction
 - Section 2: Project Information
 - Section 3: Environmental Monitoring Requirement
 - Section 4: Implementation Status of Environmental Mitigation Measures
 - Section 5: Monitoring Results
 - Section 6: Environmental Site Inspection and Audit
 - Section 7: Environmental Non-conformance
 - Section 8: Future Key Issues
 - Section 9: Conclusions and Recommendations

AECOM Asia Co. Ltd. 3 August 2020

2 PROJECT INFORMATION

2.1 Background

- 2.1.1 CKR is a dual 3-lane trunk road across central Kowloon linking the West Kowloon in the west and the Kai Tak Development (KTD) in the east. The CKR will be about 4.7 km long with an underground tunnel section of about 3.9 km long, in particular, there will be an underwater tunnel of about 370 m long in Kowloon Bay to the north of the To Kwa Wan Typhoon Shelter. It will connect the West Kowloon Highway at Yau Ma Tei Interchange with the road network at Kowloon Bay and the future Trunk Road T2 at KTD which will connect to the future Tseung Kwan O Lam Tin Tunnel (TKO-LTT) and Cross Bay Link (CBL). CKR, Trunk Road T2 and TKO-LTT will form a strategic highway link, namely Route 6, connecting West Kowloon and Tseung Kwan O. In addition, 3 ventilation buildings, which will be located in Ya Ma Tei, Ho Man Tin and ex-Kai Tak airport area, are proposed to ensure acceptable air quality within the tunnel.
- 2.1.2 The Environmental Impact Assessment (EIA) Report for Central Kowloon Route (Register No.: AEIAR-171/2013) was approved on 11 July 2013 under the Environmental Impact Assessment Ordinance (EIAO). Following the approval of the EIA Report, an Environmental Permit (EP) for CKR was granted on 9 August 2013 (EP No.: EP- 457/2013) for the construction and operation. Variation of EP (VEP) was subsequently applied and the latest EP (EP No. EP-457/2013/C) was issued by the Director of Environmental Protection (DEP) on 16 January 2017. Further Environmental Permit (EP No. FEP-01/457/2013/C) for CKR Kai Tak West was issued on 28 February 2018.
- 2.1.3 The construction of the CKR had been divided into different sections. This Work Contract HY/2014/07 Kai Tak West (KTW) ("The Project") will include a road which is a trunk road, including new roads, and major extensions or improvements to existing roads; a road fully enclosed by decking above and by structure on the sides for more than 100 m; and reclamation works (including associated dredging works) more than 1 ha in size and a boundary of which is less than 100 m from an existing residential area.
- 2.1.4 The site layout plan of the Project is shown in **Figure 1.1**.

2.2 Site Description

- 2.2.1 The major construction activities under this Project include:
 - (a) construction of approximately 160m long cut-and-cover tunnel and 370m long underwater tunnel between the tunnel section at Ma Tau Kok and the depressed road of the CKR within Kai Tak Development;
 - (b) reconstruction of the seawall at Ma Tau Kok public pier, and the sloping seawall at the Former Kai Tak Airport Runway;
 - (c) construction of approximately 125m long depressed road and 200m long underpass of the CKR within Kai Tak Development;
 - (d) construction of approximately 360m long underground tunnel ventilation adit of the CKR;
 - (e) reconstruction of Kowloon City Ferry Pier Public Transport Interchange; and
 - (f) other associated works.

AECOM Asia Co. Ltd. 4 August 2020

2.3 Construction Programme and Activities

2.3.1 The major construction activities undertaken in the reporting month are summarized in **Table 2.1**.

Table 2.1 Construction Activities in the reporting month

Locations	Site Activities
Kai Tak	 Excavation and ELS installation at cut & cover tunnel and depressed road; Construction of New Right of Way; Temporary Grouting; Casting tunnel base slab and wall at Underpass and ventilation adit; Backfilling at Underpass
Ma Tau Kok	 TTM implementation; Pipe piling works for cut and cover tunnel; Rock Excavation; Shotcreting at the Access Shaft; Laying of lighting ducts; Excavation at Covered Walkway
Kowloon Bay	 Excavation for Stage 1 underwater tunnel; S5 Truss fabrication and installation; Temporary Grouting; Concrete packing between wailing and CPP Wall
Barging Point	Barging point operation (Spoil Disposal)

2.3.2 The construction programme is presented in **Appendix A**.

2.4 Project Organization

2.4.1 The project organization structure is shown in **Appendix B**. The key personnel contact names and numbers for the Project are summarized in **Table 2.2.**

Table 2.2 Contact Information of Key Personnel

Party	Role	Position	Name	Telephon e	Fax
Arup-Mott MacDonald Joint Venture	Residential Engineer (ER)	Engineer's Representative	Mr. Jeffrey Lau	2268 3640	2268 3954
ERM	Independent Environmental Checker (IEC)	Independent Environmental Checker	Ms. Mandy To	2271 3313	2723 5660
Gammon	Contractor	Contracts Manager	Mr. Alan Yan	2516 8823	2516 6260
Gammon	Contractor	Environmental Manager	Ms Michelle Tang	9267 8866	2510 0200
AECOM	Contractor's Environmental Team (ET)	ET Leader	Mr. Y T Tang	3922 9392	2317 7609

2.5 Status of Environmental Licences, Notification and Permits

2.5.1 Relevant environmental licenses, permits and/or notifications on environmental protection for this Project and valid in the reporting month are summarized in **Table 2.3**.

Table 2.3 Status of Environmental Licenses, Notifications and Permits

Permit / License No.	Valid Period		_		
/ Notification/ Reference No.	From	То	Status	Remarks	
Further Environmenta	l Permit				
FEP-01/457/2013/C	28 Feb 2018	End of Project	Valid		
Wastewater Discharge	License				
WT00030290-2018	22 Mar 2018	31 Mar 2023	Valid	Ma Tau Kok	
WT00030668-2018	27 Apr 2018	30 Apr 2023	Valid	Site Office at Kai Tak West	
WT00030358-2018	27 Apr 2018	30 Apr 2023	Valid	Kai Tak West	
WT00030333-2018	27 Apr 2018	30 Apr 2023	Valid	Barging Point at Portions 4B & 4C	
WT00030330-2018	27 Apr 2018	30 Apr 2023	Valid	Kowloon Bay	
Construction Noise Pe	ermit				
GW-RE0108-20	6 Mar 2020	26 Aug 2020	Valid	Barging Point Operation at Kai Tak Barging Point	
GW-RE0301-20	5 May 2020	4 Aug 2020	Valid	Rock Breaking at Ma Tau Kok	
GW-RE0534-20	23 Jun 2020	21 Dec 2020	Valid	General Works at Kai Tak	
GW-RE0478-20	13 Jun 2020	12 Dec 2020	Valid	ELS Installation and Excavation at Stage 1 Underwater Tunnel	
GW-RE0254-20	9 Apr 2020	30 Sep 2020	Valid	Kai Tak Haul Road	
Chemical Waste Producer Registration					
5118-247-G2347-47	30 Jan 2018	End of Project	Valid		
5118-247-G2347-48	30 Jan 2018	End of Project	Valid		
Marine Dumping Permit					
-	-	-	-	-	
Billing Account for Construction Waste Disposal					
7029909	22 Jan 2018	End of Project	Account Active		
7031949	27 May 2020	26 Aug 2020	Account Active	Billing Account for Disposal of Construction Waste (by vessels)	
Notification Under Air	Pollution Contr	ol (Construction	n Dust) Regulation		
429442	5 Jan 2018	5 Jul 2025	Notified		

AECOM Asia Co. Ltd. 7 August 2020

3 ENVIRONMENTAL MONITORING REQUIREMENTS

3.1 Construction Dust Monitoring

Monitoring Requirements

3.1.1 In accordance with the approved EM&A Manual, measurement of 24-hour and 1-hour Total Suspended Particulates (TSP) level at the designated air quality monitoring station is required. Impact 24-hour TSP monitoring should be carried out for at least once every 6 days, and 1-hour TSP monitoring should be done at least 3 times every 6 days while the highest dust impact is expected. The Action and Limit Levels of the air quality monitoring is provided in **Appendix D**.

Monitoring Equipment

- 3.1.2 24-hour TSP air quality monitoring was performed using High Volume Sampler (HVS) located at the designated monitoring station. The HVS meets all the requirements of the EM&A Manual.
- 3.1.3 A portable direct reading dust meter was used to carry out the 1-hour TSP monitoring.
- 3.1.4 Brand and model of the equipment is given in **Table 3.1**.

Table 3.1 Air Quality Monitoring Equipment

Equipment	Brand and Model
High Volume Sampler (24-hour TSP)	Tisch Total Suspended Particulate Mass Flow Controlled High Volume Air Sampler (Model No. TE-5170)
Calibration Kit (24-hour TSP)	TISCH Environmental Orifice (Model TE-5025A)
Portable direct reading dust meter (1-hour TSP)	Sibata Digital Dust Monitor (Model No. LD-3)

Monitoring Locations

3.1.5 The monitoring station for construction dust monitoring pertinent to the Project has been identified based on the approved EM&A Manual for the Project. The location of the construction dust monitoring station is summarized in **Table 3.2** and shown in **Figure 3.1**.

Table 3.2 Location of Construction Dust Monitoring Station

Location	Monitoring Station	Description
E-A14a ^[1]	Block B of Merit Industrial Centre	Rooftop (13/F)

Note

Monitoring Methodology

- 3.1.6 24-hour TSP Monitoring
 - (a) The HVS was installed in the vicinity of the air sensitive receivers. The following criteria were considered in the installation of the HVS as far as practicable: -
 - (i) A horizontal platform with appropriate support to secure the sampler against gusty wind was provided.
 - (ii) Two samplers should not be placed less than 2m apart from each other;
 - (iii) The distance between the HVS and any obstacles, such as buildings, was at least twice the height that the obstacle protrudes above the HVS.
 - (iv) A minimum of 2 meters separation from walls, parapets and penthouse for rooftop sampler.
 - (v) A minimum of 2 meters separation from any supporting structure, measured horizontally is required.

AECOM Asia Co. Ltd. 8 August 2020

^[1] The air monitoring station proposed in the EM&A Manual (i.e. Wyler Gardens with ID: E-A14) was not available for impact dust monitoring, therefore impact monitoring was conducted at E-A14a as an alternative which was agreed by the ER, IEC and EPD.

- (vi) No furnace or incinerator flues nearby.
- (vii) Airflow around the sampler was unrestricted.
- (viii) The sampler was located more than 20 meters from any dripline.
- (ix) Any wire fence and gate, required to protect the sampler, did not obstruct the monitoring process.
- (x) Permission was obtained to set up the samplers and access to the monitoring station.
- (xi) A secured supply of electricity was obtained to operate the sampler.

(b) Preparation of Filter Papers

- (i) Glass fibre filters, G810 were labelled and sufficient filters that were clean and without pinholes were selected.
- (ii) All filters were equilibrated in the conditioning environment for 24 hours before weighing. The conditioning environment temperature was around 25 °C and not variable by more than ±3 °C; the relative humidity (RH) was < 50% and not variable by more than ±5%. A convenient working RH was 40%.
- (iii) All filter papers were prepared and analysed by ALS Technichem (HK) Pty Ltd., which is a HOKLAS accredited laboratory and has comprehensive quality assurance and quality control programmes.

(c) Field Monitoring

- (i) The power supply was checked to ensure the HVS works properly.
- (ii) The filter holder and the area surrounding the filter were cleaned.
- (iii) The filter holder was removed by loosening the four bolts and a new filter, with stamped number upward, on a supporting screen was aligned carefully.
- (iv) The filter was properly aligned on the screen so that the gasket formed an airtight seal on the outer edges of the filter.
- (v) The swing bolts were fastened to hold the filter holder down to the frame. The pressure applied was sufficient to avoid air leakage at the edges.
- (vi) Then the shelter lid was closed and was secured with the aluminium strip.
- (vii) The HVS was warmed-up for about 5 minutes to establish run-temperature conditions.
- (viii) A new flow rate record sheet was set into the flow recorder.
- On site temperature and atmospheric pressure readings were taken and the flow rate of the HVS was checked and adjusted at around 1.3 m³/min, and complied with the range specified in the EM&A Manual (i.e. 0.6-1.7 m³/min).
- (x) The programmable digital timer was set for a sampling period of 24 hrs, and the starting time, weather condition and the filter number were recorded.
- (xi) The initial elapsed time was recorded.
- (xii) At the end of sampling, on site temperature and atmospheric pressure readings were taken and the final flow rate of the HVS was checked and recorded.
- (xiii) The final elapsed time was recorded.
- (xiv) The sampled filter was removed carefully and folded in half length so that only surfaces with collected particulate matter were in contact.
- (xv) It was then placed in a clean envelope and sealed.
- (xvi) All monitoring information was recorded on a standard data sheet.
- (xvii) Filters were then sent to ALS Technichem (HK) Pty Ltd. for analysis.

(d) Maintenance and Calibration

- (i) The HVS and its accessories were maintained in good working condition, such as replacing motor brushes routinely and checking electrical wiring to ensure a continuous power supply.
- (ii) HVSs were calibrated using TE-5025A Calibration Kit upon installation and thereafter at bi-monthly intervals.
- (iii) Calibration certificate of the TE-5025A Calibration Kit and the HVSs are provided in **Appendix E**.

3.1.7 1-hour TSP Monitoring

(a) Measuring Procedures

AECOM Asia Co. Ltd. 9 August 2020

The measuring procedures of the 1-hour dust meter are in accordance with the Manufacturer's Instruction Manual as follows:

- (i) Turn the power on.
- (ii) Close the air collecting opening cover.
- (iii) Push the "TIME SETTING" switch to [BG]
- (iv) Push "START/STOP" switch to perform background measurement for 6 seconds.
- (v) Turn the knob at SENSI ADJ position to insert the light scattering plate.
- (vi) Leave the equipment for 1 minute upon "SPAN CHECK" is indicated in the display.
- (vii) Push "START/STOP" switch to perform automatic sensitivity adjustment. This measurement takes 1 minute.
- (viii) Pull out the knob and return it to MEASURE position.
- (ix) Push the "TIME SETTING" switch the time set in the display to 3 hours.
- (x) Lower down the air collection opening cover.
- (xi) Push "START/STOP" switch to start measurement.
- (b) Maintenance and Calibration
 - (i) The 1-hour TSP meter was calibrated at 1-year intervals against a continuous particulate TEOM Monitor, Series 1400ab. Calibration certificates of the Laser Dust Monitors are provided in **Appendix E**.

Monitoring Schedule for the Reporting Month

3.1.8 The schedule for environmental monitoring in July 2020 is provided in Appendix F.

3.2 Construction Noise Monitoring

Monitoring Requirements

3.2.1 In accordance with the EM&A Manual, impact noise monitoring should be conducted for at least once a week during the construction phase of the Project. **Table 3.3** summarizes the monitoring parameters, frequency and duration of impact noise monitoring. The Action and Limit Levels of the noise monitoring is provided in **Appendix D**.

Table 3.3 Noise Monitoring Parameters, Frequency and Duration

Parameter and Duration	Frequency
30-mins measurement at each monitoring station between 0700 and 1900 on normal weekdays. Leq, L10 and L90 would be recorded.	At least once per week

Monitoring Equipment

3.2.2 Noise monitoring was performed using sound level meter at each designated monitoring station. The sound level meters deployed comply with the International Electrotechnical Commission Publications (IEC) 651:1979 (Type 1) and 804:1985 (Type 1) specifications. Acoustic calibrator was deployed to check the sound level meters at a known sound pressure level. Brand and model of the equipment is given in **Table 3.4**.

Table 3.4 Noise Monitoring Equipment for Regular Noise Monitoring

Equipment	Brand and Model
Integrated Sound Level Meter	B&K (Model No. 2238)
Acoustic Calibrator	MVI (Model No. CAL21)

Monitoring Locations

3.2.3 The monitoring stations for construction noise monitoring pertinent to the Project have been identified based on the approved EM&A Manual for the Project. Locations of the noise monitoring stations are summarized in **Table 3.5** and shown in **Figure 3.2**.

Table 3.5 Noise Monitoring Stations during Construction Phase

Location Monitoring Station		Description	Measurement
E-N12a [1]	19 Hing Yan Street	Rooftop (9/F)	Façade
E-N21a [1]	Block B of Merit Industrial Centre	Rooftop (13/F)	Free field [2]

Notes:

Monitoring Parameters, Frequency and Duration

3.2.4 **Table 3.6** summarizes the monitoring parameters, frequency and duration of impact noise monitoring.

AECOM Asia Co. Ltd. 11 August 2020

The noise monitoring stations proposed in the EM&A Manual (i.e. Grand Waterfront Tower 3 with ID: E-N12 and Hang Chien Court Block J with ID: E-N21) were not available for impact noise monitoring, therefore impact monitoring was conducted at E-N12a and E-N21a as an alternative which was agreed by the ER, IEC and EPD.
 A correction of +3 dB(A) was made to the free field measurements.

Table 3.6 Noise Monitoring Parameters, Frequency and Duration

Location	Parameter and Duration	Frequency
E-N12a and E-N21a	30-mins measurement at each monitoring station between 0700 and 1900 on normal weekdays. Leq, L ₁₀ and L ₉₀ would be recorded.	At least once per week

Monitoring Methodology

3.2.5 Monitoring Procedure

- (a) The sound level meter was set on a tripod at a height of 1.2 m above the ground.
- (b) Facade measurement was made at E-N12a.
- (c) Free field measurements was made at monitoring location E-N21a. A correction of +3 dB(A) shall be made to the free field measurements.
- (d) The battery condition was checked to ensure the correct functioning of the meter.
- (e) Parameters such as frequency weighting, the time weighting and the measurement time were set as follows:
 - (i) frequency weighting: A
 - (ii) time weighting: Fast
 - (iii) time measurement: L_{eq(30-minutes)} during non-restricted hours i.e. 0700 1900 on normal weekdays.
- (f) Prior to and after each noise measurement, the meter was calibrated using the acoustic calibrator for 94 dB(A) at 1000 Hz. If the difference in the calibration level before and after measurement was more than 1 dB(A), the measurement would be considered invalid and repeat of noise measurement would be required after re-calibration or repair of the equipment.
- (g) During the monitoring period, the L_{eq}, L₁₀ and L₉₀ were recorded. In addition, site conditions and noise sources were recorded on a standard record sheet.
- (h) Noise measurement was paused during periods of high intrusive noise (e.g. dog barking, helicopter noise) if possible. Observations were recorded when intrusive noise was unavoidable.
- (i) Noise monitoring was cancelled in the presence of fog, rain, wind with a steady speed exceeding 5m/s, or wind with gusts exceeding 10m/s.

3.2.6 Maintenance and Calibration

- (a) The microphone head of the sound level meter was cleaned with soft cloth at regular intervals.
- (b) The meter and calibrator were sent to the supplier or HOKLAS laboratory to check and calibrate at yearly intervals.
- (c) Calibration certificates of the sound level meters and acoustic calibrators are provided in **Appendix E**.

Monitoring Schedule for the Reporting Month

3.2.7 The schedule for environmental monitoring in July 2020 is provided in Appendix F.

AECOM Asia Co. Ltd. 12 August 2020

3.3 Landscape and Visual

3.3.1 As per the EM&A Manuals, the landscape and visual mitigation measures shall be implemented and site inspections should be undertaken once every two weeks during the construction period. A summary of the implementation status is presented in **Section 6.**

4 IMPLEMENTATION STATUS OF ENVIRONMENTAL MITIGATION MEASURES

4.1.1 The Contractor has implemented environmental mitigation measures and requirements as stated in the EIA Reports, the EP and EM&A Manuals. The implementation status of the environmental mitigation measures during the reporting period is summarized in **Appendix C**. Status of required submissions under the EP during the reporting period is summarised in **Table 4.1**.

Table 4.1 Status of Required Submission under Environmental Permit

EP Condition	Submission	Submission Date
Condition 3.4 of EP- 457/2013/C and Condition 3.4 of FEP-01/457/2013/C	Monthly EM&A Report for June 2020	14 July 2020

AECOM Asia Co. Ltd. 13 August 2020

5 MONITORING RESULTS

5.1 Construction Dust Monitoring

5.1.1 The monitoring results for 24-hour TSP and 1-hour TSP are summarized in Table 5.1 and Table
 5.2 respectively. Detailed air quality monitoring results and daily extract of meteorological observations are presented in Appendix G.

Table 5.1 Summary of 24-hour TSP Monitoring Result in the Reporting Period

ID	Average (μg/m³)	Range (μg/m³)	Action Level (μg/m³)	Limit Level (µg/m³)
E-A14a	20.9	11.2 – 29.2	197.3	260

Table 5.2 Summary of 1-hour TSP Monitoring Result in the Reporting Period

ID	Average (μg/m³)	Range (μg/m³)	Action Level (μg/m³)	Limit Level (µg/m³)
E-A14a	61.0	58.7 – 63.4	302.4	500

- 5.1.2 No Action and Limit Level exceedance was recorded for 24-hour TSP monitoring at the monitoring location in the reporting month.
- 5.1.3 No Action and Limit Level exceedance was recorded for 1-hour TSP monitoring at the monitoring location in the reporting month.
- 5.1.4 The event and action plan is annexed in **Appendix I**.
- 5.1.5 Major dust sources during the monitoring included construction dust and nearby traffic emission.

5.2 Regular Construction Noise Monitoring

5.2.1 The monitoring results for noise are summarized in **Table 5.3** and the monitoring data is provided in **Appendix H**.

Table 5.3 Summary of Construction Noise Monitoring Results in the Reporting Period

ID Range, dB(A), L _{eq (30 mins)}		Limit Level, dB(A), L _{eq (30 mins)}
E-N12a	66.3 – 67.6	75
E-N21a	60.1 – 68.0	75

- 5.2.2 Three (3) noise-related complaints were received in the reporting month. Based on the investigation results from two finalized investigation reports, the noise nuisance from the construction site was minimized with the proper implementation of mitigation measures during the non-restricted hour and complied with the condition of valid Construction Noise Permit during the restricted hour. However, the latest complaint is under investigation and will be reported in next reporting period. Therefore, three action levels of construction noise were triggered, and the two investigation reports were finalized on 31 July and 6 August 2020.
- 5.2.3 No Limit Level exceedance of noise was recorded at the monitoring station in the reporting month.
- 5.2.4 The event and action plan is annexed in **Appendix I**.
- 5.2.5 Major noise sources during the monitoring included construction noise from the Project site and nearby traffic noise.

AECOM Asia Co. Ltd. 14 August 2020

5.3 Waste Management

- 5.3.1 C&D materials and wastes sorting were carried out on site. Receptacles were available for C&D wastes and general refuse collection.
- 5.3.2 According to the Contractor's information, the concerned soil, which assessed under the updated Supplementary Contamination Assessment Report, had been excavated in August 2019. In order to minimize the potentially adverse environmental impacts arising for the handling of potentially contaminated materials, the following environmental mitigation measures are proposed during the course soil excavation, stockpiling and backfilling works:
 - Excavation profiles must be properly designed and executed.
 - Stockpiling site(s) shall be lined with impermeable sheeting and bunded. Stockpiles shall be fully covered by impermeable sheeting to reduce dust emission.
 - Excavation and stockpiling should be carried out during dry season as far as possible to minimise potentially contaminated runoffs from the Concerned Soil.
 - Regular site audit will be conducted under the Environmental Monitoring and Audit (EM&A) programme to ensure the soil excavation, stockpiling and backfilling works are carried out in accordance with this report. Findings of the site audit will be presented in Table 6.1.
 - The truck transferring Concerned Soil shall be covered entirely by impervious sheeting to ensure that the dusty materials do not leak from the truck.
- 5.3.3 As advised by the Contractor, Total 55,321 m³ of inert C&D material was generated, 51,015 m³ inert C&D material was disposed at the Public Fills, 4,306 m³ was reused in other contract in the reporting month. 56,340 kg general refuse was generated and sent to NENT Landfill in the reporting month. No paper/cardboard packaging, metals and plastics were collected by recycle contractor in the reporting month. No chemical waste was collected by licensed contractor in the reporting period. No Type 1, Type 2 and Type 3 Marine sediment were disposed at Confined Marine Disposal Facility to the East of Sha Chau. The waste flow table is annexed in **Appendix K**.
- 5.3.4 The Contractor is advised to properly maintain on site C&D materials and wastes collection, sorting and recording system and maximize reuse / recycle of C&D materials and wastes. The Contractor is reminded to properly maintain the site tidiness and dispose of the wastes accumulated on site regularly and properly.
- 5.3.5 The Contractor is reminded that chemical waste containers should be properly treated and stored temporarily in designated chemical waste storage area on site in accordance with the Code of Practise on the Packaging, Labelling and Storage of Chemical Wastes.

5.4 Landscape and Visual

5.4.1 Bi-weekly inspection of the implementation of landscape and visual mitigation measures was conducted on 2, 15 and 29 July 2020. A summary of the site inspection is provided in **Appendix** C. The observations and recommendations made during the site inspections are presented in **Table 6.1**.

AECOM Asia Co. Ltd. 15 August 2020

6 ENVIRONMENTAL SITE INSPECTION AND AUDIT

- 6.1.1 Site inspections were carried out on a weekly basis to monitor the implementation of proper environmental pollution control and mitigation measures for the Project. A summary of the mitigation measures implementation schedule is provided in **Appendix C**.
- 6.1.2 In the reporting month, 5 site inspections were carried out on 2, 8, 15, 24 and 29 July 2020. Joint inspections with the IEC, ER, the Contractor and the ET were conducted on 15 July 2020. In addition, no joint inspection with EPD, ER and the Contractor was conducted in July 2020 to check the compliance of the dumping permit condition. No non-compliance was recorded during the site inspection. Details of observations recorded during the site inspections are presented in **Table 6.1.**

Table 6.1 Observations and Recommendations of Site Audit

Table 0.1	ole 6.1 Observations and Recommendations of Site Audit			
Parameters	Date	Observations and Recommendations	Follow-up	
Air Quality	2 July 2020	 Proper NRMM label was not observed on the roller at Covered Walkway. The Contractor was reminded to provide a proper NRMM label on the roller. 	The item was rectified on 6 July 2020.	
Noise	8 July 2020	Reminder: • The Contractor was reminded to replace the damaged environmental permit and construction noise permit at Kai Tak Barging Point.	The item was rectified on 13 July 2020.	
	2 July 2020	 Chemicals at Ma Tau Kok and Underpass were observed stored without secondary containment. The Contractor was reminded to provide a proper measure for chemicals storage to prevent accidental spillage. 	The item was rectified on 7 July 2020.	
		 Seepage near the seawall at the north platform. The Contractor was reminded to provide proper maintenance for silt curtain. 	The item was rectified on 7 July 2020.	
	8 July 2020	 Drip tray was not placed under the air compressor for oil interception at Underpass. The Contractor was reminded to provide drip tray for air compressor to prevent accidental oil spillage. 	The item was rectified on 9 July 2020.	
		 The hole of drip tray was not sealed by the plug at Ma Tau Kok. The Contractor was reminded to put the plug to seal the hole for oil spillage prevention. 	The item was rectified on 16 July 2020.	
Water Quality	Water Quality 15 July 2020	U-channel near the site entrance of Covered Walkways was blocked by general refuse. The Contractor was reminded to remove the blockage at U-channel to maintain the flooding protection.	The item was rectified on 20 July 2020.	
		 The hole of drip tray was unsealed at Ma Tau Kok. The Contractor was reminded to seal the hole of drip tray to prevent oil spillage. 	The item was rectified on 27 July 2020.	
	24 July 2020	 The canvas erected between the edge of Steel Platform and vessel was observed damaged. The Contractor was reminded to replace proper canvas to prevent splashing of material drop into the surrounding water. 	The item was rectified on 27 July 2020.	
	29 July 2020	 Inadequate treatment was observed in the AquaSed at Ma Tau Kok. The Contractor was reminded to provide proper maintenance for the AquaSed to maintain the effectiveness of wastewater treatment. 	The item was rectified on 30 July 2020.	

AECOM Asia Co. Ltd. 16 August 2020

Parameters	meters Date Observations and Recommendations		Follow-up
		Chemical was observed stored without drip tray at Underpass. The Contractor was reminded to provide a drip tray for chemical storage.	The item will be followed up in next reporting period.
	2 July 2020	Overflow of general refuse was observed at Kai Tak and Depressed Road. The Contractor was reminded to remove the waste regularly for site tidiness.	The item was rectified on 6 July 2020.
Waste/ Chemical Management	8 July 2020	Overflow of general refuse was observed at Kai Tak. The Contractor was reminded to remove the general refuse regularly for site tidiness.	The item was rectified on 10 July 2020.
	24 July 2020	Reminder: The Contractor was reminded to put the canvas sheet underneath the breaker's head after used to prevent oil leakage on the ground surface.	The item was rectified on 28 July 2020.
Land Contamination	Nil	Nil	Nil
Landscape & Visual	Nil	Nil	Nil
Permits/ Licenses	8 July 2020	Reminder: The Contractor was reminded to replace the damaged environmental permit and construction noise permit at Kai Tak Barging Point.	The item was rectified on 13 July 2020.

6.1.3 Most of follow-up actions requested by Contractor's ET and IEC during the site inspection were undertaken as reported by the Contractor and confirmed in the following weekly site inspection conducted during the reporting period. No follow-up action requested by EPD during the site inspection in the reporting month.

6.2 Summary of Monitoring Exceedances

- 6.2.1 All 24-hour TSP result was below the Action and Limit Levels at all monitoring locations in the reporting month.
- 6.2.2 All 1-hour TSP result was below the Action and Limit Levels at all monitoring locations in the reporting month.
- 6.2.3 Three (3) noise-related complaints were received in the reporting month. Based on the investigation results from two finalized investigation reports, the noise nuisance from the construction site was minimized with the proper implementation of mitigation measures during the non-restricted hour and complied with the condition of valid Construction Noise Permit during the restricted hour. However, the latest complaint is under investigation and will be reported in next reporting period. Therefore, three action levels of construction noise were triggered, and the two investigation reports were finalized on 31 July and 6 August 2020.
- 6.2.4 No Limit Level exceedance for noise was recorded at all monitoring stations in the reporting month.

6.3 Summary of Environmental Non-Compliance

6.3.1 No environmental non-compliance was recorded in the reporting month.

6.4 Summary of Environmental Complaints

6.4.1 Three (3) complaints received by Highway Department, Government Hotline 1823 and Environmental Protection Department for noise and referred to the Contractor on 20 and 21 July, 28 July and 30 July 2020 respectively for complaint investigation, the investigation reports for complaint received by Highway Department and Government Hotline 1823 were finalized on 31 July and 6 August 2020. However, the latest complaint is under investigation and will be reported in next reporting period.

AECOM Asia Co. Ltd. 17 August 2020

- 6.4.2 Cumulative statistics on notification of complaint is provided in Appendix J
- 6.5 Summary of Environmental Summon and Successful Prosecutions
- 6.5.1 No environmental related prosecution or notification of summons was received in the reporting month. Cumulative statistics on notification of summons and successful prosecutions is provided in **Appendix J**.

AECOM Asia Co. Ltd. 18 August 2020

7 FUTURE KEY ISSUES

7.1 Construction Programme for the Next Three Month

7.1.1 The major construction works between August and October 2020 is provided in Table 7.1.

Table 7.1 Construction Activities in the coming three months

Locations	Site Activities
Kai Tak	Base slab and wall, roof slab construction at cut & cover, underpass and depressed road;
	Backfilling works and ELS removal at cut & cover, underpass and depressed road:
	Dismantle of working platform;
	ELS removal at Underpass
Ma Tau Kok	TTM implementation;
	Rock excavation;
	Pipe piling works for cut and cover tunnel;
	Fresh water pipe installation works;
	Constrcution of MTK east wall;
	Constrcution of traffic deck;
	Covered walkway construction
Kowloon Bay	Excavation for stage 1 underwater tunnel;
	S6 ELS installation;
	Temporary Grouting;
	Backfilling and ELS removal works;
	Blinding layer, base slab and wall construction;
	Removal of gas pipe line
Barging Point	Barging point operation (Spoil Disposal)

7.2 Key Issues for the Coming Month

7.2.1 Potential environmental impacts arising from the above construction activities are mainly associated with construction dust, construction noise, and waste management.

7.3 Monitoring Schedule for the Coming Month

7.3.1 The tentative schedule for environmental monitoring in August 2020 is provided in **Appendix F**.

8 CONCLUSIONS AND RECOMMENDATIONS

8.1 Conclusions

- 8.1.1 24-hour TSP and noise monitoring were carried out in the reporting month.
- 8.1.2 All 24-hour TSP monitoring results complied with the Action / Limit Level at in the reporting month.
- 8.1.3 All 1-hour TSP result was below the Action and Limit Levels at all monitoring locations in the reporting month.
- 8.1.4 Three (3) noise-related complaints were received in the reporting month. Based on the investigation results from two finalized investigation reports, the noise nuisance from the construction site was minimized with the proper implementation of mitigation measures during the non-restricted hour and complied with the condition of valid Construction Noise Permit during the restricted hour. However, the latest complaint is under investigation and will be reported in next reporting period. Therefore, three action levels of construction noise were triggered, and the two investigation reports were finalized on 31 July and 6 August 2020.
- 8.1.5 No Limit Level exceedance for noise was recorded at all monitoring stations in the reporting month.
- 8.1.6 5 nos. of environmental site inspections and no site inspections with EPD were carried out in July 2020. Recommendations on remedial actions were given to the Contractor for the deficiencies identified during the site audit.
- 8.1.7 Three (3) complaints received by Highway Department, Government Hotline 1823 and Environmental Protection Department for noise and referred to the Contractor on 20 and 21 July, 28 July and 30 July 2020 respectively for complaint investigation, the investigation reports for complaint received by Highway Department and Government Hotline 1823 were finalized on 31 July and 6 August 2020. However, the latest complaint is under investigation and will be reported in next reporting period.
- 8.1.8 No notification of summons and successful prosecution were received in the reporting month.

8.2 Recommendations

8.2.1 According to the environmental site inspections performed in the reporting month, the following recommendations were provided:

Air Quality Impact

• The Contractor was reminded to provide a proper NRMM label on the roller.

Construction Noise Impact

• The Contractor was reminded to replace the damaged construction noise permit.

Water Quality Impact

- The Contractor was reminded to provide a proper measure for chemicals storage to prevent accidental spillage.
- The Contractor was reminded to provide proper maintenance for silt curtain.
- The Contractor was reminded to provide drip tray for air compressor to prevent accidental oil spillage.
- The Contractor was reminded to put the plug to seal the hole for oil spillage prevention.
- The Contractor was reminded to remove the blockage at U-channel to maintain the flooding protection.

AECOM Asia Co. Ltd. 20 August 2020

- The Contractor was reminded to replace proper canvas to prevent splashing of material drop into the surrounding water.
- The Contractor was reminded to provide proper maintenance for the AquaSed to maintain the
 effectiveness of wastewater treatment.

Chemical and Waste Management

- The Contractor was reminded to remove the waste regularly for site tidiness.
- The Contractor was reminded to put the canvas sheet underneath the breaker's head after used to prevent oil leakage on the ground surface.

Landscape & Visual Impact

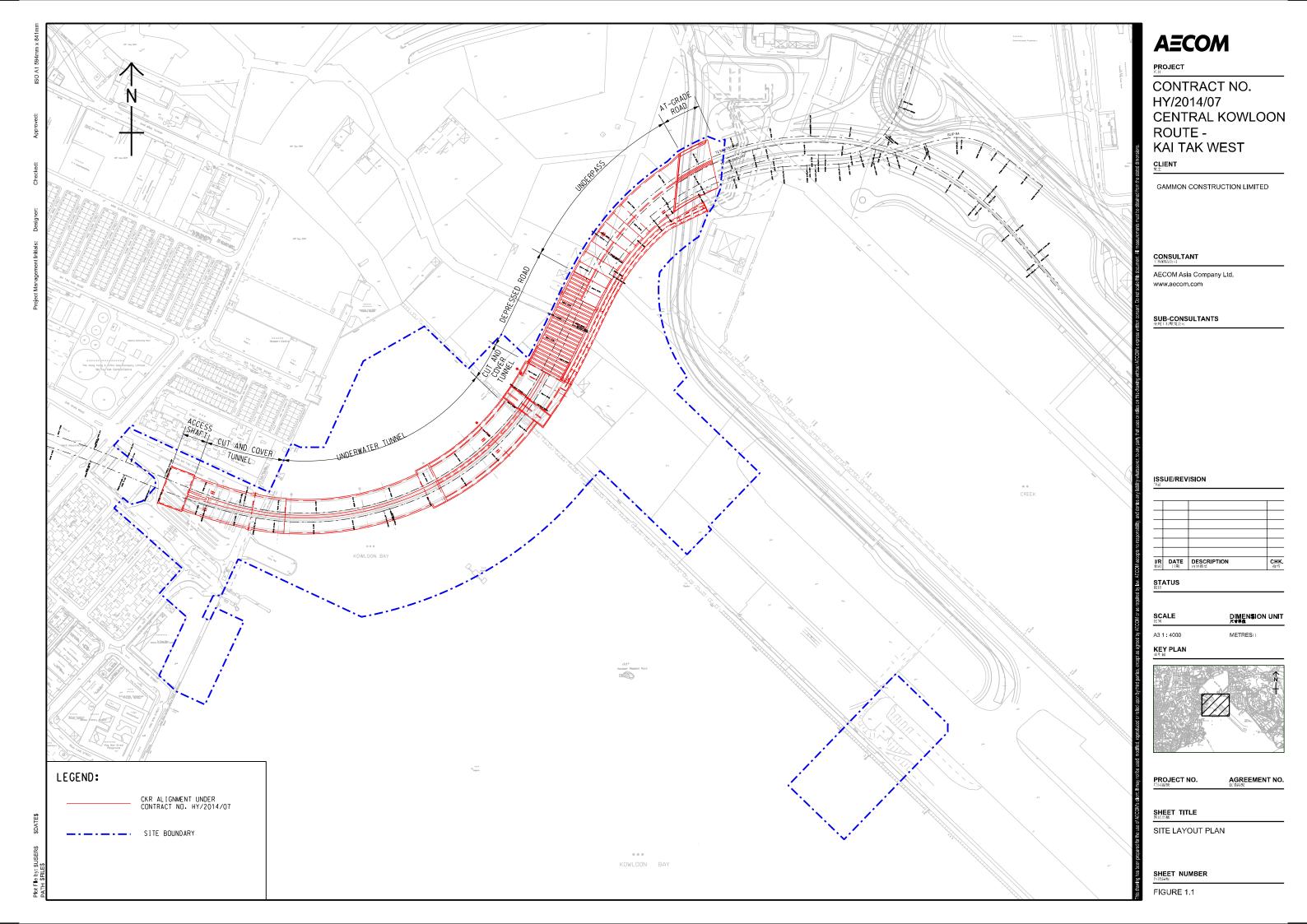
• No specific observation was identified in the reporting month.

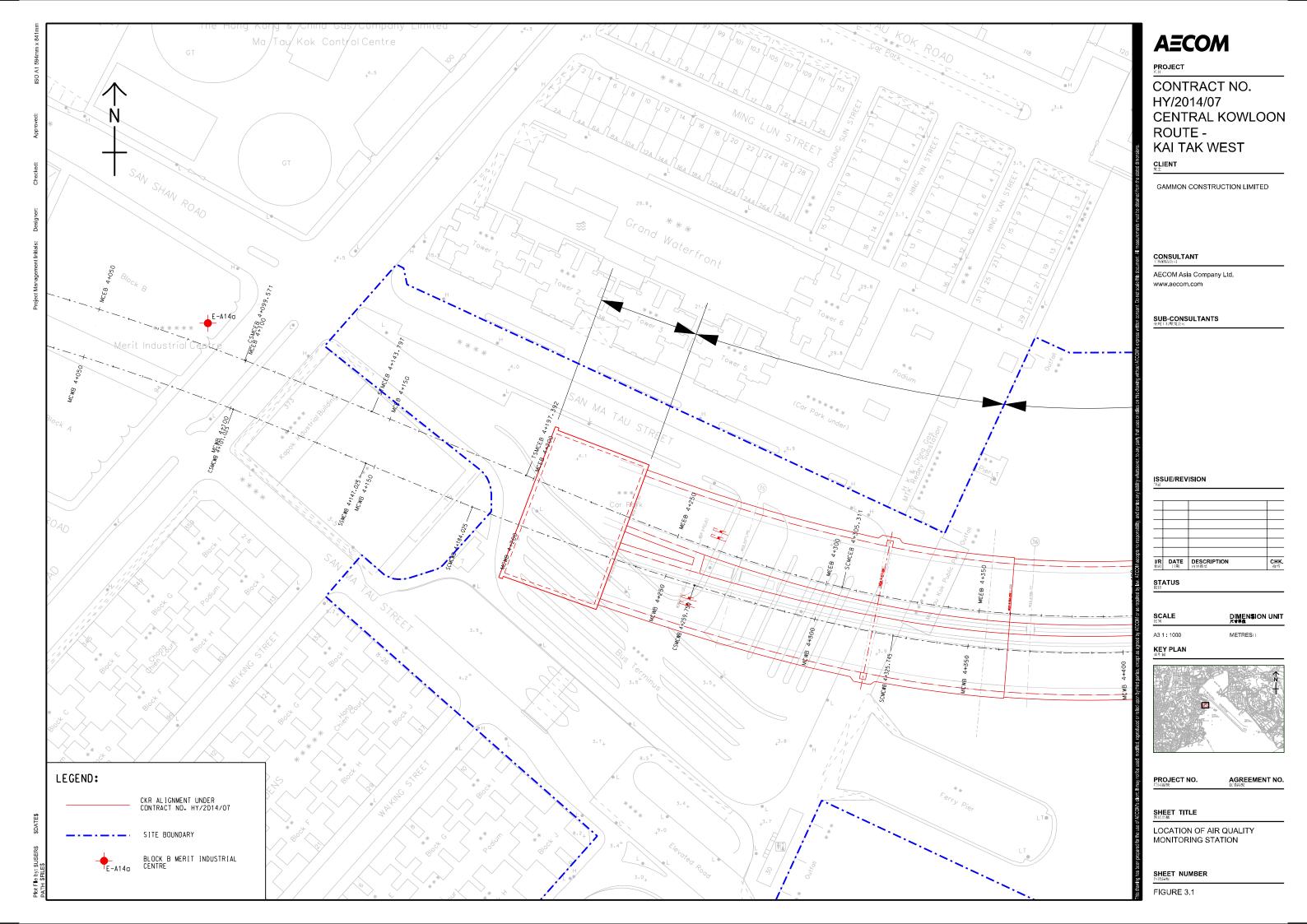
Permits/licenses

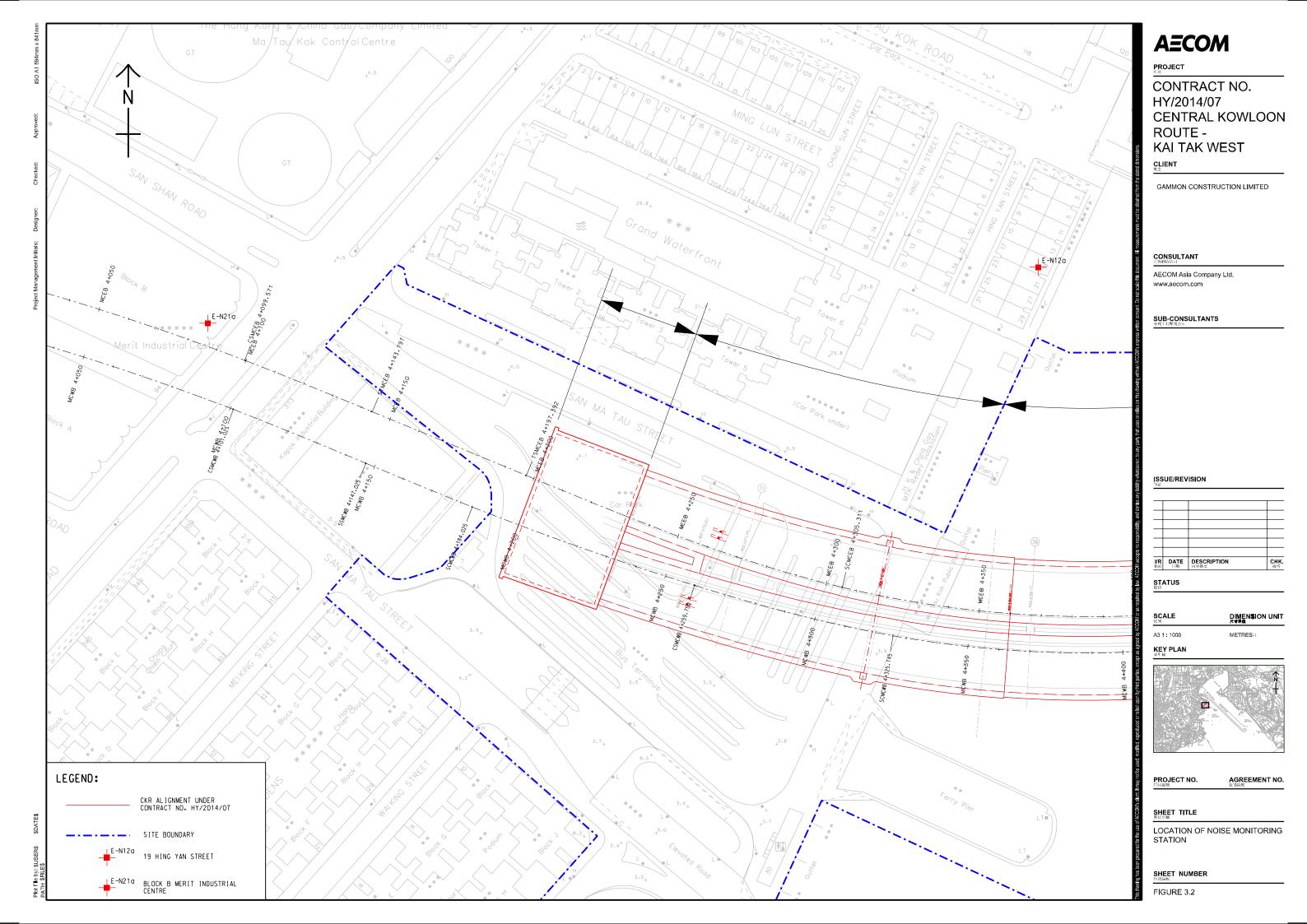
• The Contractor was reminded to replace the damaged environmental permit.

AECOM Asia Co. Ltd. 21 August 2020



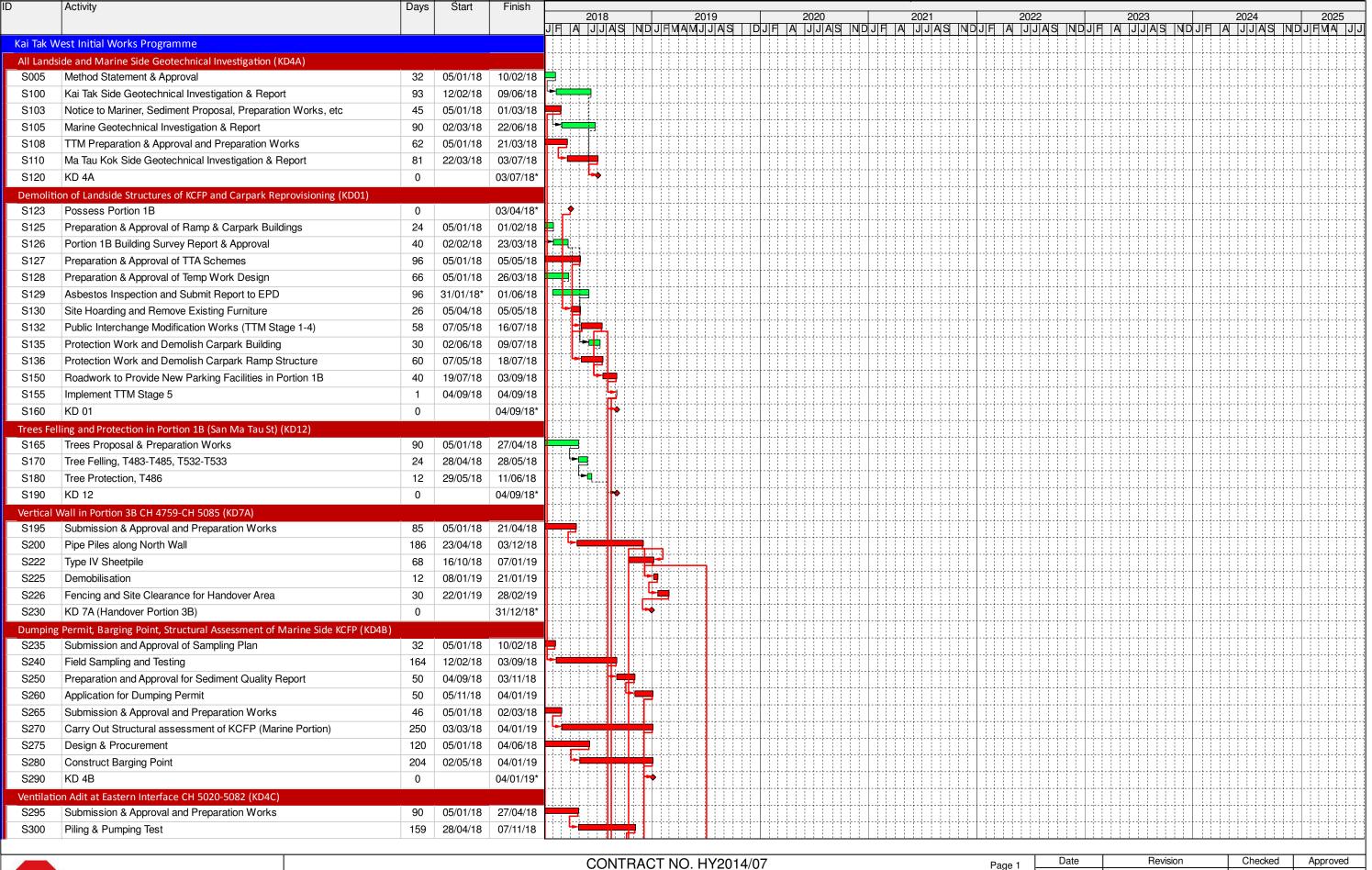






APPENDIX A

Construction Programme

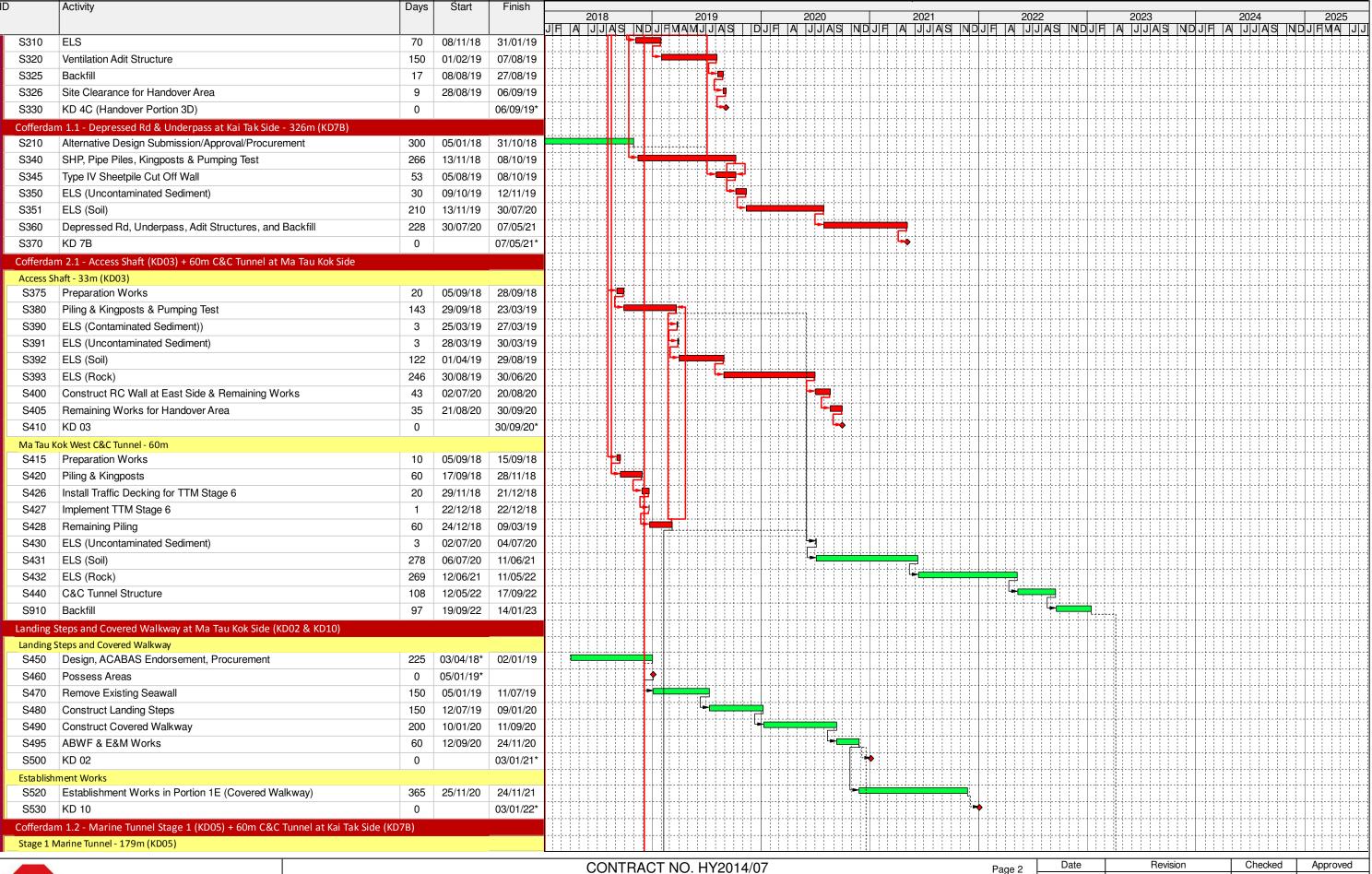




CENTRAL KOWLOON ROUTE - KAI TAK WEST

INITIAL WORKS PROGRAMME (IWP)

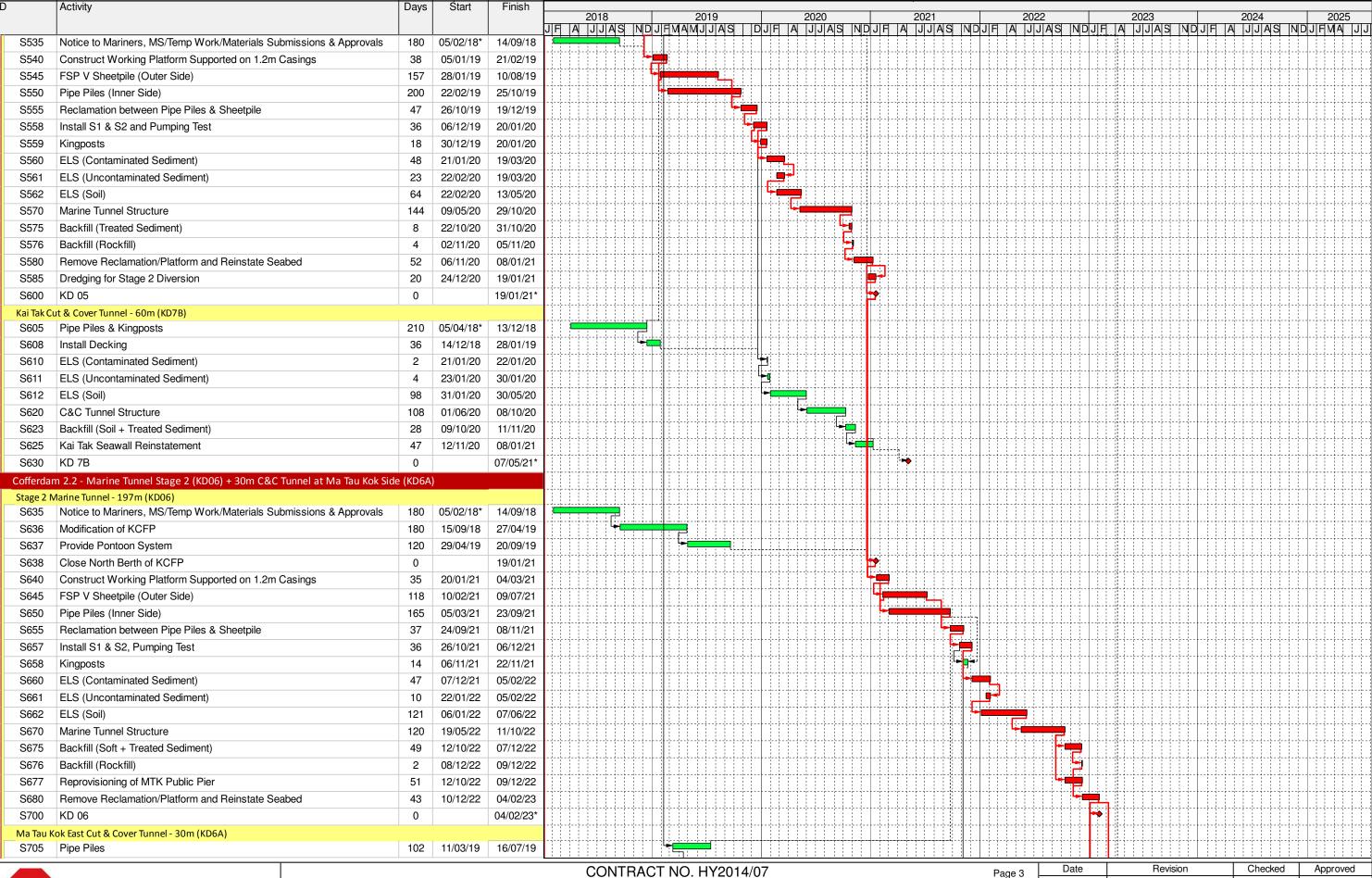
Date	Revision	Checked	Approved
05 Jan 18	IWP		





CENTRAL KOWLOON ROUTE - KAI TAK WEST
INITIAL WORKS PROGRAMME (IWP)

Date	Revision	Checked	Approved
05 Jan 18	IWP		





CENTRAL KOWLOON ROUTE - KAI TAK WEST
INITIAL WORKS PROGRAMME (IWP)

Date	Revision	Checked	Approved
05 Jan 18	IWP		

D	Activity	Days	Start	Finish	sh				2004							
					2018 J F A J J A S N I		2020	SINDIFIA	2021	IND III	2022	<u>2</u> Iaigi inir	202	JAISI NIDI III		2025
S706	Kingposts	16	16/05/19	03/06/19		7011WAW307A3		3 110 011 17	19979		1 14 1919		7011 17 1010			
S710	ELS (Contaminated Sediment)	2	07/12/21	08/12/21						-				 - 		
S711	ELS (Uncontaminated Sediment)	2	09/12/21	10/12/21						-				ļ		
S712	ELS (Soil)	139	11/12/21	06/06/22												
S713	ELS (Rock)	8	07/06/22	15/06/22						++++						
S720	C&C Tunnel Structure	72	16/06/22	08/09/22						++++						
S722	Backfill	49	09/09/22	08/11/22						++++		Ę <u>.</u>				
S725	Ma Tau Kok Seawall Reinstatement	53	29/11/22	04/02/23						+++++		-				
S730		0		06/05/23*						++++			 			
	h Structures and At-Grade Road Area (KD07)									1111						
S740	Repossess Portion 3D	0	05/10/21*			1-1-1-1-1-1-1-1-1-1				+++++						
S745	Sheetpile & Pumping Test	68	05/10/21	23/12/21		+							 			
S750	ELS (Soil)	143	24/12/21	23/06/22												
S760	Construct Trough Structure	120	24/06/22	15/11/22						+++++						
S770	Backfill & Remove Sheetpile	120	03/09/22	31/01/23						++++						
S775	Roadwork for At-Grade Road	77	01/02/23	06/05/23		+				++++			-	 - - - - - -		
S780	KD 07	0		06/05/23*		+				1111						
Kowloor	n City Ferry Pier Public Transport Interchange Reinstatement (KD09)															
S790	All works Completed at Ma Tau Kok Side	0		06/05/23												
S800	Remove Decking, Roads and Drains (TTM Stages 7-10)	344	08/05/23	04/07/24						1111						
S810	KD 09	0		05/07/24*									+	 - - - - - - - - - - - - - - - - - 		
Preserv	ation and Protection of Trees (KD13)						-+				-+	 		 - - - - - -		
S820	Trees Survey, Proposal, and Approval	90	05/01/18	27/04/18						1111						
S830	Implement measures for Trees Protection/Preservation	365	28/04/18	22/07/19*	-											
S840	KD 13	0		05/07/24*											→	
All Rem	aining Works and Roadwork for Opening to the Public (KD08)				}							 		 		
S850	All works Completed at both Kai Tak & Ma Tau Kok Sides	0		04/07/24							-+			 - - - - - - - -		
S860	Reinstate Affected Road Areas & Traffic Diversions	120	05/07/24	25/11/24												
S870	Reinstate Affected Areas	30	26/11/24	02/01/25									1	*		
S880	KD 08	0		02/01/25*												
Establis	hment Works (KD11)							;;;								
S890	Establishment Works (Except in Portion 1E) Period	365	06/07/24	05/07/25								<u> </u>	T	 - 		
S900	KD 11	0		05/07/25*												



CONTRACT NO. HY2014/07

CENTRAL KOWLOON ROUTE - KAI TAK WEST

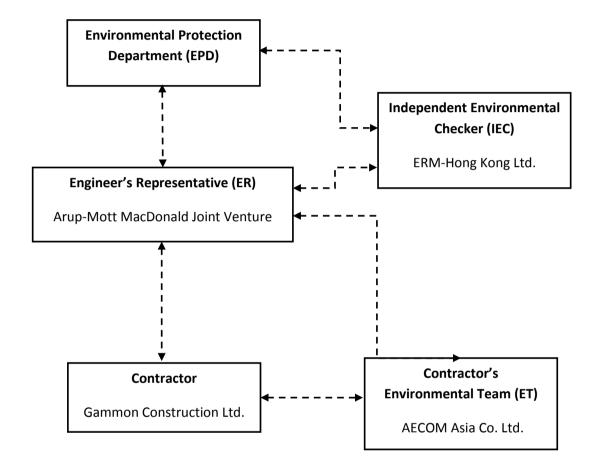
INITIAL WORKS PROGRAMME (IWP)

Page 4	Date	Revision	Checked	Approved		
	05 Jan 18	IWP				

APPENDIX B

Project Organization Structure

Appendix B Project Organization Structure



Appendix B AECOM

APPENDIX C

Implementation Schedule of Environmental Mitigation Measures

Appendix C – Environmental Mitigation Implementation Schedule

EIA Ref.	EM&A Log Ref	Recommended Mitigation Measures	Objectives of the Recommended Measures & Main Concern to Address	Who to implement the measures?	Location of the measure	When to implement the measures?	Implementation Status
Air Quality	(Construction	on Phase)					
S4.3.10	D1	The contractor shall follow the procedures and requirements given in the Air Pollution Control (Construction Dust) Regulation	Minimize dust impact at the nearby sensitive receivers	Contractor	All construction sites	Construction stage	@
S4.3.10	D2	• Mitigation measures in form of regular watering under a good site practice should be adopted. Watering once per hour on exposed worksites and haul road should be conducted to achieve dust removal efficiencies of 91.7%. While the above watering frequencies are to be followed, the extent of watering may vary depending on actual site conditions but should be sufficient to maintain an equivalent intensity of no less than 1.3 L/m² to achieve the dust removal efficiency.	Minimize dust impact at the nearby sensitive receivers	Contractor	All construction sites	Construction stage	V
S4.3.10	D3	 Proper watering of exposed spoil should be undertaken throughout the construction phase: Any excavated or stockpile of dusty material should be covered entirely by impervious sheeting or sprayed with water to maintain the entire surface wet and then removed or backfilled or reinstated where practicable within 24 hours of the excavation or unloading; Any dusty materials remaining after a stockpile is removed should be wetted with water and cleared from the surface of roads; A stockpile of dusty material should not be extend beyond the pedestrian barriers, fencing or traffic cones. The load of dusty materials on a vehicle leaving a construction site should be covered entirely by impervious sheeting to ensure that the dusty materials do not leak from the 	Minimize dust impact at the nearby sensitive receivers	Contractor	All construction sites	Construction stage	V V V V
		 vehicle; Where practicable, vehicle washing facilities with high pressure water jet should be provided at every discernible or designated vehicle exit point. The area where vehicle washing takes place and the road section between the washing facilities and the exit point should be paved with concrete, bituminous materials or hardcores; When there are open excavation and reinstatement works, hoarding of not less than 					V
		2.4m high should be provided and properly maintained as far as practicable along the site boundary with provision for public crossing; Good site practice shall also be adopted by the Contractor to ensure the conditions of the hoardings are properly maintained throughout the construction period;					

AECOM Asia Co. Ltd.

EIA Ref.	EM&A Log Ref	Recommended Mitigation Measures	Objectives of the Recommended Measures & Main Concern to Address	Who to implement the measures?	Location of the measure	When to implement the measures?	Implementation Status
		The portion of any road leading only to construction site that is within 30m of a vehicle entrance or exit should be kept clear of dusty materials;					V
		Surfaces where any pneumatic or power-driven drilling, cutting, polishing or other mechanical breaking operation takes place should be sprayed with water or a dust					V
		 suppression chemical continuously; Any area that involves demolition activities should be sprayed with water or a dust suppression chemical immediately prior to, during and immediately after the activities so as to maintain the entire surface wet: 					V
		Where a scaffolding is erected around the perimeter of a building under construction, effective dust screens, sheeting or netting should be provided to enclose the scaffolding from the ground floor level of the building, or a canopy should be provided					V
		from the first floor level up to the highest level of the scaffolding; Any skip hoist for material transport should be totally enclosed by impervious sheeting; Every stock of more than 20 bags of cement or dry pulverised fuel ash (PFA) should be covered entirely by impervious sheeting or placed in an area sheltered on the top					V V
		 and the 3 sides; Cement or dry PFA delivered in bulk should be stored in a closed silo fitted with an audible high level alarm which is interlocked with the material filling line and no overfilling is allowed; 					V
		 Loading, unloading, transfer, handling or storage of bulk cement or dry PFA should be carried out in a totally enclosed system or facility, and any vent or exhaust should be fitted with an effective fabric filter or equivalent air pollution control system; and 					V
		 Exposed earth should be properly treated by compaction, turfing, hydroseeding, vegetation planting or sealing with latex, vinyl, bitumen, shotcrete or other suitable surface stabiliser within six months after the last construction activity on the construction site or part of the construction site where the exposed earth lies. 					V
S4.3.10	D5	Implement regular dust monitoring under EM&A programme during the construction stage.	Monitoring of dust impact	Contractor	Selected representative dust monitoring station	Construction stage	V
Construction	n Noise (Airb	orne)					
S5.4.1	N1	Implement the following good site practices: only well-maintained plant should be operated on-site and plant should be serviced	Control construction airborne noise	Contractor	All construction	Construction stage	V

EIA Ref.	EM&A Log Ref	Recommended Mitigation Measures	Objectives of the Recommended Measures & Main Concern to Address	Who to implement the measures?	Location of the measure	When to implement the measures?	Implementation Status
		regularly during the construction programme; machines and plant (such as trucks, cranes) that may be in intermittent use should be shut down between work periods or should be throttled down to a minimum; plant known to emit noise strongly in one direction, where possible, be orientated so that the noise is directed away from nearby NSRs; silencers or mufflers on construction equipment should be properly fitted and maintained during the construction works; mobile plant should be sited as far away from NSRs as possible and practicable; material stockpiles, mobile container site office and other structures should be effectively utilised, where practicable, to screen noise from on-site construction			sites		V V V V
S5.4.1	N2	activities. Install temporary hoarding located on the site boundaries between noisy construction activities and NSRs. The conditions of the hoardings shall be properly maintained throughout the construction period.	Reduce the construction noise levels at low-level zone of NSRs through partial screening.	Contractor	All construction sites	Construction stage	V
S5.4.1	N3	Install movable noise barriers (typical design is wooden framed barrier with a small-cantilevered on a skid footing with 25mm thick internal sound absorptive lining), acoustic mat or full enclosure, screen the noisy plants including air compressors, generators and handheld breakers etc	Screen the noisy plant items to be used at all construction sites	Contractor	All construction sites where practicable	Construction stage	V
S5.4.1	N4	Use "Quiet plants"	Reduce the noise levels of plant items	Contractor	All construction sites where practicable	Construction stage	V
S5.4.1	N5	Loading/unloading activities should be carried out inside the full enclosure of mucking out points	Reduce the noise levels of loading/unloading activities	Contractor	Mucking out locations	Construction stage	V
S5.4.1	N6	Sequencing operation of construction plants where practicable.	Operate sequentially within the same work site to reduce the	Contractor	All construction sites where practicable	Construction stage	V

EIA Ref.	EM&A Log Ref	Recommended Mitigation Measures	Objectives of the Recommended	Who to implement the	Location of the measure	When to implement the	Implementation Status
			Measures & Main	measures?		measures?	
			Concern to Address				
			construction				
			airborne noise				
S5.4.1	N7	Implement a noise monitoring under EM&A programme.	Monitor the	Contractor	Selected	Construction	V
			construction		representative	stage	
			noise levels at the		noise		
			selected		monitoring		
			representative		station		
			locations				
S5.5.2	N8	Install temporary noise barriers along the works area at temporary Kowloon City Ferry Pier	Reduce temporary	Contractor	Kowloon City	Different	N/A
		Public Transport Interchange	PTI noise		Ferry Pier	construction	
						stages	

EIA Ref.	EM&A Log Ref	Recommended Mitigation Measures	Objectives of the Recommended Measures & Main Concern to Address	Who to implement the measures?	Location of the measure	When to implement the measures?	Implementation Status
Water Qual	ity (Constru	ction Phase)					
Water Qual S6.9.1.1	ity (Constru	In accordance with the Practice Note for Professional Persons on Construction Site Drainage, Environmental Protection Department, 1994 (ProPECC PN1/94), construction phase mitigation measures shall include the following: Construction Runoff ■ At the start of site establishment (including the barging facilities), perimeter cut-off drains to direct off-site water around the site should be constructed with internal drainage works and erosion and sedimentation control facilities implemented. Channels (both temporary and permanent drainage pipes and culverts), earth bunds or sand bag barriers should be provided on site to direct stormwater to silt removal facilities. The design of the temporary on-site drainage system will be undertaken by the contractor prior to the commencement of construction. ■ The dikes or embankments for flood protection should be implemented around the boundaries of earthwork areas. Temporary ditches should be provided to facilitate the runoff discharge into an appropriate watercourse, through a site/sediment trap. The sediment/silt traps should be incorporated in the permanent drainage channels to enhance deposition rates. ■ The design of efficient silt removal facilities should be based on the guidelines in Appendix A1 of ProPECC PN 1/94, which states that the retention time for silt/sand traps should be 5 minutes under maximum flow conditions. Sizes may vary depending upon the flow rate, but for a flow rate of 0.5 m³/s the basin would be 150 m³. The detailed design of the sand/silt traps shall be undertaken by the contractor prior to the commencement of construction. ■ All exposed earth areas should be completed and vegetated as soon as possible after earthworks have been completed, or alternatively, within 14 days of the cessation of earthworks where practicable. Exposed slope surfaces should be covered by tarpaulin or other means.	quality impact from construction site runoff and general construction activities	Contractor	All construction sites where practicable	Construction stage	V@V
		• The overall slope of the site should be kept to a minimum to reduce the erosive potential of surface water flows, and all traffic areas and access roads protected by coarse stone ballast. An additional advantage accruing from the use of crushed stone is the positive traction gained during prolonged periods of inclement weather					V

EIA Ref.	EM&A Log Ref	Recommended Mitigation Measures	Objectives of the Recommended	Who to implement the	Location of the measure	When to implement the	Implementation Status
			Measures & Main	measures?		measures?	
			Concern to Address				
			Address				
		and the reduction of surface sheet flows.					V
		All drainage facilities and erosion and sediment control structures should be					V
		regularly inspected and maintained to ensure proper and efficient operation at all					
		times and particularly following rainstorms. Deposited silt and grit should be					
		removed regularly and disposed of by spreading evenly over stable, vegetated					
		areas.					V
		Measures should be taken to minimize the ingress of site drainage into excavations. (* the content of the other content of the ot					V
		If the excavation of trenches in wet periods is necessary, they should be dug and					
		backfilled in short sections wherever practicable. Water pumped out from trenches					
		or foundation excavations should be discharged into storm drains via silt removal facilities.					
		Open stockpiles of construction materials (for example, aggregates, sand and fill					V
		material) of more than 50m ³ should be covered with tarpaulin or similar fabric during					
		rainstorms. Measures should be taken to prevent the washing away of construction					
		materials, soil, silt or debris into any drainage system.					
		Manholes (including newly constructed ones) should always be adequately covered					V
		and temporarily sealed so as to prevent silt, construction materials or debris being					
		washed into the drainage system and storm runoff being directed into foul					
		sewers.					
		• Precautions be taken at any time of year when rainstorms are likely, actions to be					V
		taken when a rainstorm is imminent or forecasted, and actions to be taken during or					
		after rainstorms are funneling in Appendix A2 of ProPECC PN 1/94. Particular					
		attention should be paid to the control of silty surface runoff during storm events,					
		especially for areas located near steep slopes.					
		All vehicles and plant should be cleaned before leaving a construction site to ensure					V
		no earth, mud, debris and the like is deposited by them on roads. An adequately					
		designed and sited wheel washing facilities should be provided at every construction					
		site exit where practicable. Wash-water should have sand and silt settled out and					
		removed at least on a weekly basis to ensure the continued efficiency of the process.					
		The section of access road leading to, and exiting from, the wheel-wash bay to the					
		public road should be paved with sufficient backfall toward the wheel-wash bay to					
		prevent vehicle tracking of soil and silty water to public roads and drains.					

EIA Ref.	EM&A Log Ref	Recommended Mitigation Measures	Objectives of the Recommended Measures & Main Concern to Address	Who to implement the measures?	Location of the measure	When to implement the measures?	Implementation Status
		 Oil interceptors should be provided in the drainage system downstream of any oil/fuel pollution sources. The oil interceptors should be emptied and cleaned regularly to prevent the release of oil and grease into the storm water drainage system after accidental spillage. A bypass should be provided for the oil interceptors to prevent flushing during heavy rain. Construction solid waste, debris and rubbish on site should be collected, handled and disposed of properly to avoid water quality impacts. All fuel tanks and storage areas should be provided with locks and sited on sealed areas, within bunds of a capacity equal to 110% of the storage capacity of the largest tank to prevent spilled fuel oils from reaching water sensitive receivers nearby. Adopt best management practices 					V V V
		 All the earth works involving should be conducted sequentially to limit the amount of construction runoff generated from exposed areas during the wet season (April to September) as far as practicable. 					V
\$6.9.1.2	W2	 Tunnelling Works and Underground Works Cut-&-cover tunneling work should be conducted sequentially to limit the amount of construction runoff generated from exposed areas during the wet season (April to September) as far as practicable. Uncontaminated discharge should pass through sedimentation tanks prior to off-site discharge The wastewater with a high concentration of SS should be treated (e.g. by sedimentation tanks with sufficient retention time) before discharge. Oil interceptors would also be required to remove the oil, lubricants and grease from the wastewater. Direct discharge of the bentonite slurry (as a result of D-wall and bored tunneling construction) is not allowed. It should be reconditioned and reused wherever practicable. Temporary storage locations (typically a properly closed warehouse) should be provided on site for any unused bentonite that needs to be transported away after all the related construction activities are completed. The requirements in ProPECC PN 1/94 should be adhered to in the handling and disposal of bentonite slurries. 	water quality impact from tunneling works	Contractor	All tunneling portion	Construction stage	N/A
S6.9.1.3	W3	Sewage Effluent ● Portable chemical toilets and sewage holding tanks are recommended for handling	To minimize water quality	Contractor	All construction sites	Construction stage	V

EIA Ref.	EM&A Log Ref	Recommended Mitigation Measures	Objectives of the Recommended Measures & Main Concern to Address	Who to implement the measures?	Location of the measure	When to implement the measures?	Implementation Status
		the construction sewage generated by the workforce. A licensed contractor should be employed to provide appropriate and adequate portable toilets and be responsible for appropriate disposal and maintenance.	from sewage effluent		where practicable		
S6.9.1.5	W4	 Groundwater from Potential Contaminated Area: No direct discharge of groundwater from contaminated areas should be adopted. A discharge license under the WPCO through the Regional Office of EPD for groundwater results indicated that the groundwater to be generated from the excavation discharge should be applied. Prior to the excavation works within these potentially contaminated areas, the groundwater quality should be reviewed during the process of discharge license application. The compliance to the Technical Memorandum on Standards for Effluents Discharged into Drainage on Sewerage Systems, Inland and Coastal Waters (TM-DSS) and the existence of prohibited substance should be confirmed. If the review works would be contaminated, the contaminated groundwater should be either properly treated in compliance with the requirements of the TM-DSS or properly recharged into the ground. If wastewater treatment is deployed, the wastewater treatment unit shall deploy suitable treatment process (e.g. oil interceptor / activated carbon) to reduce the pollution level to an acceptable standard and remove any prohibited substances (e.g. TPH) to undetectable range. All treated effluent from wastewater treatment plant shall meet the requirements as stated in TM-DSS and should be discharged into the foul sewers. If groundwater recharging wells are deployed, recharging wells should be installed as appropriate for recharging the contaminated groundwater back into the ground. The recharging wells should be selected at places where the groundwater quality will not be affected by the recharge operation as indicated in the Section 2.3 of TM-DSS. The baseline groundwater quality shall be determined prior to the selection of the recharge wells, and submit a working plan (including the laboratory analytical results showing the quality of groundwater at the proposed recharge location(s) as well as the pollutant levels of groundwater to be recharged) to EPD for agreement.<	from contaminated area	Contractor	Excavation areas where contamination is found.	Construction stage	v v v
		Pollution levels of groundwater to be recharged shall not be higher than pollutant levels of ambient groundwater at the recharge well. Prior to recharge, any prohibited substances such as TPH products should be removed as necessary by installing					

EIA Ref.	EM&A Log Ref	Recommended Mitigation Measures	Objectives of the Recommended Measures & Main Concern to Address	Who to implement the measures?	Location of the measure	When to implement the measures?	Implementation Status
		the petrol interceptor.					
S6.7.2.1	W5	 Temporary Reclamation During temporary reclamation, regular litter / rubbish clearance and avoidance of illegal discharges within the embayed marine water should be undertaken. During temporary reclamation, the perimeter silt curtain should be deployed. 	To minimize water quality impact from temporary reclamation	Contractor	Temporary Reclamation	Construction stage	V @
\$6.9.1.6	W6	 Accidental spillage In order to prevent accidental spillage of chemicals, the following is recommended: All the tanks, containers, storage area should be bunded and the locations should be locked as far as possible from the sensitive watercourse and stormwater drains. The Contractor should register as a chemical waste producer if chemical wastes would be generated. Storage of chemical waste arising from the construction activities should be stored with suitable labels and warnings. Disposal of chemical wastes should be conducted in compliance with the requirements as stated in the Waste disposal (Chemical Waste) (General) Regulation. 	accidental spillage	Contractor	All construction sites where practicable	Construction stage	@ V V
\$6.9.2.2	W7	 Dredging Works The following good practice shall apply for the dredging works: Install efficient silt curtains, i.e. at least 75% SS reduction, at the point of seawall dredging to control the dispersion of SS; Implement water quality monitoring to ensure effective control of water pollution and recommend additional mitigation measures required; The decent speed of grabs should be controlled to minimize the seabed impact and to reduce the volume of over-dredging; All vessels should be sized so that adequate clearance is maintained between vessels and the seabed in all tide conditions, to ensure that undue turbidity is not generated by turbulence from vessel movement or propeller wash; The dredging rates by closed grab dredgers for temporary marine channel outside pipepile wall shall be less than 1,500 m³/day and 125 m³/hour (without concurrent dredging with T2 in dry season only) or 750 m³/day and 62.5 m³/hour for other conditions respectively. Dredging works shall be only for the provision marine channel. No dredging work is 		Contractor	Kai Tak Barging Point during dredging works	Dredging period	N/A N/A N/A N/A N/A

EIA Ref.	EM&A Log Ref	Recommended Mitigation Measures	Objectives of the Recommended	Who to implement the	Location of the measure	When to implement the	Implementation Status
			Measures & Main	measures?		measures?	
			Concern to				
			Address				
		required for temporary reclamation; and					
		The workfront of temporary reclamation shall be surrounded by cofferdams and the					N/A
		associated excavation and backfilling works for temporary reclamation shall have					
		no contact with seawater.					
S6.9.2.2	W8	• While WSR 2 (Planned Kai Tak Cooling Water Intake). is a planned receiver, the	To minimize	Contractor	Kai Tak Barging	Dredging period	N/A
		project proponent shall liaise with the project proponent of District Cooling System	sediment		Point during		
		(DCS) for Kai Tak Development on the implementation programme prior to wet	suspension during		dredging works		
		season dredging. In case the DCS would be operated during the dredging period of	0 0				
		CKR, additional silt screen to the cooling water intake shall be provided to WSR 2.	•				
			System for Kai Tak				
		• In dry season, the dredging rate shall be less than 1500m³/day if no concurrent	· ·				V
			be operated in the				
			same period				V
		Dredging works shall be only for the provision marine channel. No dredging work is					V
		required for temporary reclamation.					N1/A
		The workfront of temporary reclamation shall be surrounded by cofferdams and the					N/A
		associated excavation and backfilling works for temporary reclamation shall have no contact with seawater.					
							N/A
		 In case the DCS would be operated during the dredging period of CKR, silt screen shall be provided for WSR2. 					IN/A
S6.9.2	W9		To minimize and	Contractor	All land- based	Construction	
30.9.2	VV9	All barges should be fitted with tight bottom seals to prevent leakage of materials		Contractor	site and proposed	stage	N/A
		during transport;	disturbance during		Kwai Chung	stage	IN/A
		 Barges or hoppers should not be filled to a level that will cause overflow of materials 	J		barging point		V
			handling/barging		barging point		•
		All vessels should be sized so that adequate clearance is maintained between					V
		vessels and the seabed in all tide conditions, to ensure that undue turbidity is not	op cramer.				-
		generated by turbulence from vessel movement or propeller wash; and					
		Loading of barges and hoppers should be controlled to prevent splashing of material					@
		into the surrounding water.					
		Mitigation measures for land-based activities as outlined above should be applied					N/A
ĺ		to minimise water quality impacts from site runoff and open stockpile spoils at the					

EIA Ref.	EM&A	Recommended Mitigation Measures	Objectives of the	Who to	Location of the	When to	Implementation
	Log Ref		Recommended	implement the	measure	implement the	Status
			Measures & Main	measures?		measures?	
			Concern to				
			Address				
		proposed barging facilities where appropriate.					
S6.9	W10	Implement a marine water quality monitoring programme	Monitor marine	Contractor	At identified	Prior to and	N/A
			water quality prior		monitoring	during dredging	
			to and during		location	period	
			dredging period				

EIA Ref.	EM&A Log Ref	Recommended Mitigation Measures	Objectives of the Recommended	Who to implement	Location of the measure	When to implement the	Implementation Status
	Log Itel		Measures & Main	the	the measure	measures?	Otatus
			Concern to Address	measures?			
Waste Man	agement (C	Construction Waste)			L		
S7.4.1	WM1	On-site sorting of C&D material	Separation of unsuitable	Contractor	All	Construction	
		Geological assessment should be carried out by competent persons on site during	rock from ending up at		construction	stage	V
		excavation to identify materials which are not suitable to use as aggregate in structural	concrete batching plants		sites		
		concrete (e.g. volcanic rock, Aplite dyke rock, etc). Volcanic rock and Aplite dyke rock	and be turned into				
		should be separated at the source sites as far as practicable and stored at designated	concrete for structural				
		stockpile areas preventing them from delivering to crushing facilities. The crushing plant	use				
		operator should also be reminded to set up measures to prevent unsuitable rock from					
		ended up at concrete batching plants and be turned into concrete for structural use. Details					
		regarding control measures at source site and crushing facilities should be submitted by					
		the Contractors for the Engineer to review and agree. In addition, site records should also					
		be kept for the types of rock materials excavated and the traceability of delivery will be					
		ensured with the implementation of Trip Ticket System and enforced by site supervisory					
		staff as stipulated under DEVB TC(W) No. 6/2010 for tracking of the correct delivery to the					
		rock crushing facilities for processing into aggregates. Alternative disposal option for the					
		reuse of volcanic rock and Aplite Dyke rock, etc should also be explored.					
S7.5.1	WM2	Construction and Demolition Material	Good site practice to	Contractor	All	Construction	
		Maintain temporary stockpiles and reuse excavated fill material for backfilling and	minimize the waste		construction	stage	V
		reinstatement;	generation and recycle		sites		
		Carry out on-site sorting;	the C&D materials as far				V
		Make provisions in the Contract documents to allow and promote the use of recycled	as practicable so as to				V
		aggregates where appropriate;	reduce the amount for				
		Adopt 'Selective Demolition' technique to demolish the existing structures and facilities	'				V
		with a view to recovering broken concrete effectively for recycling purpose, where					
		possible;					
		 Implement a trip-ticket system for each works contract to ensure that the disposal of C&D 					V
		materials are properly documented and verified; and					
		• Implement an enhanced Waste Management Plan similar to ETWBTC (Works) No.					V
		19/2005 - "Environmental Management on Construction Sites" to encourage on-site					
		sorting of C&D materials and to minimize their generation during the course of					
		construction.					
S7.5.1	WM3	C&D Waste	Good site practice to	Contractor	All	Construction	
		Standard formwork or pre-fabrication should be used as far as practicable in order to	minimize the waste		construction	stage	V

EIA Ref.	EM&A Log Ref	Recommended Mitigation Measures	Objectives of the Recommended Measures & Main	Who to implement the	Location of the measure	When to implement the measures?	Implementation Status
			Concern to Address	measures?		measures?	
		minimise the arising of C&D materials. The use of more durable formwork or plastic facing for the construction works should be considered. Use of wooden hoardings should not be used, as in other projects. Metal hoarding should be used to enhance the possibility of recycling. The purchasing of construction materials will be carefully planned in order to avoid over ordering and wastage. The Contractor should recycle as much of the C&D materials as possible on-site. Public fill and C&D waste should be segregated and stored in different containers or skips to enhance reuse or recycling of materials and their proper disposal. Where practicable, concrete and masonry can be crushed and used as fill. Steel reinforcement bar can be used by scrap steel mills. Different areas of the sites should be considered for such segregation and storage.	generation and recycle the C&D materials as far as practicable so as to reduce the amount for final disposal	measures:	sites		V
S7.5.1	WM5	 Land-based and Marine-based Sediment All construction plant and equipment shall be designed and maintained to minimize the risk of silt, sediments, contaminants or other pollutants being released into the water column or deposited in the locations other than designated location; All vessels shall be sized such that adequate draft is maintained between vessels and the sea bed at all states of the tide to ensure that undue turbidity is not generated by turbulence from vessel movement or propeller wash; Before moving the vessels which are used for transporting dredged material, excess material shall be cleaned from the decks and exposed fittings of vessels and the excess materials shall never be dumped into the sea except at the approved locations; Adequate freeboard shall be maintained on barges to ensure that decks are not washed by wave action. The Contractors shall monitor all vessels transporting material to ensure that no dumping outside the approved location takes place. The Contractor shall keep and produce logs and other records to demonstrate compliance and that journeys are consistent with designated locations and copies of such records shall be submitted to the engineers; The Contractors shall comply with the conditions in the dumping licence. All bottom dumping vessels (Hopper barges) shall be fitted with tight fittings seals to their bottom openings to prevent leakage of material; The material shall be placed into the disposal pit by bottom dumping; Contaminated marine mud shall be transported by spit barge of not less than 750m² capacity and capable of rapid opening and discharge at the disposal site; 		Contractor	Along CKR alignment	Construction Stage	N/A

EIA Ref.	EM&A Log Ref	Recommended Mitigation Measures	Objectives of the Recommended Measures & Main Concern to Address	Who to implement the measures?	Location of the measure	When to implement the measures?	Implementation Status
		 Discharge shall be undertaken rapidly and the hoppers shall be closed immediately. Material adhering to the sides of the hopper shall not be washed out of the hopper and the hopper shall remain closed until the barge returns to the disposal site. For Type 3 special disposal treatment, sealing of contaminant with geosynthetic containment before dropping into designated mud pit would be a possible arrangement. A geosynthetic containment method is a method whereby the sediments are sealed in geosynthetic containers and, the containers would be dropped into the designated contaminated mud pit where they would be covered by further mud disposal and later by the mud pit capping at the disposal site, thereby fulfilling the requirements for fully confined mud disposal. 					
S7.5.1	WM6	 Chemical Waste Chemical waste that is produced, as defined by Schedule 1 of the Waste Disposal (Chemical Waste) (General) Regulation, should be handled in accordance with the Code of Practice on the Packaging, Labelling and Storage of Chemical Wastes. Containers used for the storage of chemical wastes should be suitable for the substance they are holding, resistant to corrosion, maintained in a good condition, and securely closed; have a capacity of less than 450 liters unless the specification has been approved by the EPD; and display a label in English and Chinese in accordance with instructions 	proper storage, handling and disposal.	Contractor	All construction sites	Construction stage	V
		 The storage area for chemical wastes should be clearly labelled and used solely for the storage of chemical waste; enclosed on at least 3 sides; have an impermeable floor and bunding of sufficient capacity to accommodate 110% of the volume of the largest container or 20 % of the total volume of waste stored in that area, whichever is the greatest; have adequate ventilation; covered to prevent rainfall entering; and arranged so that incompatible materials are adequately separated. Disposal of chemical waste should be via a licensed waste collector; be to a facility licensed to receive chemical waste, such as the Chemical Waste Treatment Centre which 					v
		also offers a chemical waste collection service and can supply the necessary storage containers; or be to a reuser of the waste, under approval from the EPD.					

EIA Ref.	EM&A	Recommended Mitigation Measures	Objectives of the	Who to	Location of	When to	Implementation
	Log Ref		Recommended	implement	the measure	implement the	Status
			Measures & Main	the		measures?	
			Concern to Address	measures?			
S7.5.1	WM7	General Refuse	Minimize production of the	Contractor	All	Construction	
		 General refuse generated on-site should be stored in enclosed bins or compaction units 	general refuse and avoid		construction	stage	V
		separately from construction and chemical wastes.	odour, pest and litter		sites		
		 A reputable waste collector should be employed by the Contractor to remove general refuse from the site, separately from construction and chemical wastes, on a daily basis to minimize odour, pest and litter impacts. Burning of refuse on construction sites is prohibited by law. 	·				@
		 Aluminium cans are often recovered from the waste stream by individual collectors if they are segregated and made easily accessible. Separate labelled bins for their deposit should be provided if feasible. 					V
		 Office wastes can be reduced through the recycling of paper if volumes are large enough to warrant collection. Participation in a local collection scheme should be considered by the Contractor. 					V

EIA Ref.	EM&A	Recommended Mitigation Measures	Objectives of the	Who to	Location of the	When to	Implementation
	Log Ref		Recommended	implement the	measure	implement the	Status
			Measures & Main	measures?		measures?	
			Concern to Address				
Land Conta	mination						
S8.10,	LC1	Land contamination investigation works (including field works and laboratory testing at the	Minimize the	Contractor	EBH1, EBH2	Commencement	
S8.12 &		Kowloon City Ferry Pier Public Transport Interchange (KCFP-PTI) and the To Kwa Wan	potentially adverse		and EBH3	of construction	
Appendi		Vehicle Examination Centre (TKW-VEC) were carried out from 14 April 2018 to 2 January	environmental			works at the	
x 8.4		2019. In order to minimise the potentially adverse environmental impacts arising from the	impacts arising from			Kowloon City	
		handling of potentially contaminated materials, the following environmental mitigation	the handling			Ferry Pier Public	
		measures are proposed during the course of soil excavation, stockpiling and backfilling works:	of potentially			Transport	
		Excavation profiles must be properly designed and executed.	contaminated			Interchange (PTI)	V
		Stockpiling site(s) shall be lined with impermeable sheeting and bunded. Stockpiles shall	materials			(for EBH1 &	V
		be fully covered by impermeable sheeting to reduce dust emission.				EBH2) and the	
		• Excavation and stockpiling should be carried out during dry season as far as possible to				works area	V
		minimise potentially contaminated runoffs from the Concerned Soil.				adjacent to the	
		The truck transferring Concerned Soil shall be covered entirely by impervious sheeting to				To Kwa Wan	V
		ensure that the dusty materials do not leak from the truck.				Vehicle	
		• Temporary fencing or warning ribbons will be provided to the boundary of excavation,				Examination	V
		slope crest and temporarily stockpiled areas. Where necessary, the exposed areas should				Centre (for	
		be temporarily covered with impermeable sheeting during heavy rainstorm.				EBH3)	

EIA Ref.	EM&A Log Ref		Recommended Mitigation Measures	Objectives of the Recommended Measures & Main Concern to Address	Who to implement the measures?	Location of the measure	When to implement the measures?	Implementation Status
Landscape S10.10.1	& Visuai LV3	•	Cood Site Management	Minimize visual impact	Contractor	Within	Construction	V
Table	LV3	•	Good Site Management Large temporary stockpiles of excavated material shall be covered with unobtrusive	•	Contractor	Project Site	Phase	V
10.11			sheeting to prevent dust and dirt spreading to adjacent landscape areas and vegetation,			1 Tojout Oito	Thase	
			and to create a neat and tidy visual appearance.					
			Construction plant and building material shall be orderly and carefully stored in order to					
			create a neat and tidy visual appearance.					
S10.10.1	LV4	•	Screen Hoarding	Minimize visual impact	Contractor	Within	Construction	V
Table			Decorative screen hoarding should be erected to screen the public from the construction			Project Site	Phase	
10.11			area. It should be designed to be compatible with the existing urban context.					
S10.10.1	LV5	•	<u>Lighting Control during Construction</u>	Minimize visual impact	Contractor	Within	Construction	V
Table			All lighting in the construction site shall be carefully controlled to minimize light pollution			Project Site	Phase	
10.11			and night-time glare to nearby residencies and GIC. The contractor shall consider other					
			security measures, which shall minimize the visual impacts.					
S10.10.1	LV6	•	Erosion Control	Minimize landscape	Contractor	Within	Construction	V
Table			The potential for soil erosion shall be reduced by minimizing the extent of vegetation	impact		Project Site	Phase	
10.11			disturbance on site and by providing a protective cover over newly exposed soil.					
S10.10.1	LV7	•	Tree Protection & Preservation	Minimize landscape	Contractor	Within	Design and	V
Table			Carefully protected during construction. Tree protection measures will be detailed at the	· ·		Project Site	Construction	
10.11			Tree Removal Application stage and plans submitted to the relevant Government				Phase	
C10 10 1	LV9	•	Department for approval in due course in accordance with ETWB TC no. 3/2006.	Minimiza landagana	Contractor	Within	Construction	N/A
S10.10.1 Table	LV9	•	Compensatory Planting For trees unavoidably affected by the Project that have to be removed, where practical	Minimize landscape	Contractor	Project Site	Phase	IN/A
10.11			transplantation will be chosen as the top priority method of removal but if this is not	-		and	Filase	
10.11			possible or practical compensatory planting will be provided for trees unavoidably felled.			designated		
			All felled trees shall be compensated for by planting trees to the satisfaction of relevant			off-site		
			Government departments. Required numbers and locations of compensatory trees shall			locations		
			be determined and agreed separately with Government during the Tree Felling Application					
			process under ETWBTC 3/2006.					
			Compensatory tree planting may be incorporated into public open spaces and along					
			roadside amenity areas affected by the construction works and therefore be part of the					
			bigger wider planting plans. Onsite compensation planting is preferred but if necessary,					

AECOM Asia Co. Ltd.

EIA Ref.	EM&A Log Ref	Recommended Mitigation Measures	Objectives of the Recommended Measures & Main Concern to Address	Who to implement the measures?	Location of the measure	When to implement the measures?	Implementation Status
		additional receptor sites outside the Works Area shall be agreed separately with Government during the Tree Felling Application process.					
S10.10.1 Table 10.11	LV10			Contractor	Within Project Site	Construction Phase	N/A
S10.10.1 Table 10.11	LV11	 Green Roof Roof greening will be established on ventilation and administration buildings to reduce exposure to untreated concrete surfaces and particularly mitigate visual impact to VSRs at high levels. 	Minimize landscape and visual impact	Contractor	Within Project Site	Construction Phase	N/A
S10.10.1 Table 10.11	LV12	 Reinstatement All works areas, excavated areas and disturbed areas for tunnel construction and temporary road diversion or any other proposed works shall be reinstated to former conditions or better, with reasonable landscape treatment and to the satisfaction of the relevant Government departments. (Specific mitigation for disturbance to public open space is detailed separately under LV14) 	Minimize landscape impact	Contractor	Within Project Site	Construction Phase	N/A
S10.10.1 Table 10.11	LV14		Minimize landscape and visual impact	Contractor	Along tunnel alignment	Construction phase	N/A

AECOM Asia Co. Ltd.

EIA Ref.	EM&A	Recommended Mitigation Measures	Objectives of the	Who to	Location of	When to	Implementation
	Log Ref		Recommended	implement the	the measure	implement the	Status
			Measures & Main	measures?		measures?	
			Concern to Address				
		provided and detailed design of landscape decks and planting, including details of					
		maintenance access locations, will be sent to maintenance and management parties for					
		endorsement and ensures these mitigation measures are feasible.					

EIA Ref.	EM&A Log Ref	Recommended Mitigation Measures	Objectives of the Recommended Measures & Main Concern to Address	Who to implement the measures?	Location of the measure	When to implement the measures?	Implementation Status
Cultural Her S11.4.4	ritage Impac CH1	The contraction and Operational Phase) The contractor should be alerted during the construction on the possibility of locating archaeological remains and as a precautionary measure, AMO shall be informed immediately in case of discovery of antiquities or supposed antiquities in the subject sites.	heritage items which may	Contractor	During construction works for cut and cover tunnels	During the construction phase	N/A
S11.6 para 3	CH2	 The dredging contractor should be alerted during the construction on the possibility of locating archaeological remains, such as cannon and AMO shall be informed immediately in case of discovery of antiquities or supposed antiquities in the subject areas. 	heritage items which may	Contractor	During construction of underwater tunnel (north of To Kwa Wan Typhoon Shelter)	During the construction phase	N/A
S12.6.1, Table 12.2	CH8	 A monitoring system for settlement, vibration and tilting will be determined and implemented pending determination of the future grading. A monitoring proposal will be submitted to AMO before commencement of work if a historic building grade is accorded. 	from damage from	Contractor	Kowloon City Ferry Pier (CKR-13)	During the construction phase	N/A
S12.6.1, Table 12.2	CH9	 No mitigation is required at present. If the public pier is granted Grade 1, Grade 2 or Grade 3 status, the mitigation will be revised to adhere to the requirements for protective measures for Graded Historic Buildings 		Contractor	Ma Tau Kok Public Pier (CKR-16)	During the construction phase	N/A
S12.6.1, Table 12.2	CH10	 A monitoring system for settlement, vibration and tilting will be determined and implemented pending determination of the future grading. A monitoring proposal will be submitted to AMO before commencement of work if a historic building grade is accorded. 	from damage from	Contractor	The Kowloon City Vehicular Ferry Pier (CKR-17)	During the construction phase	N/A

EIA Ref.	EM&A	Recommended Mitigation Measures	Objectives of the	Who to	Location of	When to implement the	Implementation
	Log Ref		Recommended	implement	the measure	measures?	Status
			Measures & Main	the			
			Concern to Address	measures?			
EM&A Pro	oject						
S13.2	EM1	An Independent Environmental Checker needs to be	Control EM&A	Highways	All	Construction stage	V
		employed as per the EM&A Manual.	Performance	Department	construction		
					sites		
S13.2	EM2	1) An Environmental Team needs to be employed as per the	Perform environmental	Highways	All	Construction	V
-13.4		EM&A Manual.	monitoring & auditing	Department /	construction	stage	
		2) Prepare a systematic Environmental Management		Contractor	sites		V
		Plan to ensure effective implementation of the mitigation					
		measures.					
		3) An environmental impact monitoring needs to be					V
		implementing by the Environmental Team to ensure all					
		the requirements given in the EM&A Manual are fully					
		complied with.					

Legends:

V = implemented;

X = not implemented;

@ = partially implemented;

N/A = not applicable

APPENDIX D

Summary of Action and Limit Levels

Appendix D - Summary of Action and Limit Levels

Table 1 Action and Limit Levels for 24-hour TSP

ID	Location	Action Level	Limit Level
E-A14a	Block B of Merit Industrial Centre	197.3 μg/m³	260 μg/m³

Table 2 Action and Limit Levels for 1-hour TSP

ID	Location	Action Level	Limit Level
E-A14a	Block B of Merit Industrial Centre	302.4 μg/m³	500 μg/m³

Table 3 Action and Limit Levels for Construction Noise (0700 – 1900 hrs of normal weekdays)

ID	D Location Action Level		Limit Level
E-N12a	19 Hing Yan Street	When one documented complaint is received	75 dB(A)
E-N21a	E-N21a Block B of Merit Industrial Centre Work		75 dB(A)

Appendix D AECOM

APPENDIX E

Calibration Certificates of Equipments



RECALIBRATION **DUE DATE:**

June 6, 2020

ertificate d alibration

Calibration Certification Information

Cal. Date:

June 6, 2019

Run

Rootsmeter S/N: 438320

Ta: 295 Pa: 748.0 °K

mm Hg

Operator: Jim Tisch

Calibration Model #: TE-5025A

> 2 3

Calibrator S/N: 0988

Vol. Init (m3)	Vol. Final (m3)			ΔP (mm Hg)	ΔH (in H2O)	
1	2	1	1.3640	3.2	2.00	
3	4	1	0.9680	6.3	4.00	
5	6	1	0.8680	7.8	5.00	
7	8	1	0.8250	8.7	5.50	
9	10	1	0.6800	12.6	8.00	

	Data Tabulation										
Vstd	Qstd	$\sqrt{\Delta H \left(\frac{Pa}{Pstd}\right) \left(\frac{Tstd}{Ta}\right)}$		Qa	√∆H(Ta/Pa)						
(m3)	(x-axis)	(y-axis)	Va	(x-axis)	(y-axis)						
0.9900	0.7258	1.4101	0.9957	0.7300	0.8881						
0.9859	1.0185	1.9943	0.9916	1.0244	1.2560						
0.9839	1.1335	2.2296	0.9896	1.1401	1.4042						
0.9827	1.1911	2.3385	0.9884	1.1980	1.4728						
0.9775	1.4375	2.8203	0.9832	1.4458	1.7762						
	m=	1.98356		m=	1.24207						
QSTD[b=	-0.02592	QA	b=	-0.01633						
	r=	0.99996		r=	0.99996						

	Calculation	S			
Vstd=	ΔVol((Pa-ΔP)/Pstd)(Tstd/Ta)	Va=	ΔVol((Pa-ΔP)/Pa)		
Qstd=	Vstd/ΔTime		Qa= Va/ΔTime		
	For subsequent flow rate	e calculatio	ns:		
Qstd=	$1/m\left(\left(\sqrt{\Delta H\left(\frac{Pa}{Pstd}\right)\left(\frac{Tstd}{Ta}\right)}\right)-b\right)$	Qa=	$1/m\left(\left(\sqrt{\Delta H\left(Ta/Pa\right)}\right)-b\right)$		

	Standard Conditions
Tstd:	298.15 °K
Pstd:	760 mm Hg
	Key
ΔH: calibrator	manometer reading (in H2O)
ΔP: rootsmete	er manometer reading (mm Hg)
	olute temperature (°K)
Pa: actual bar	ometric pressure (mm Hg)
b: intercept	
m: slope	

RECALIBRATION

US EPA recommends annual recalibration per 1998 40 Code of Federal Regulations Part 50 to 51, Appendix B to Part 50, Reference Method for the Determination of Suspended Particulate Matter in the Atmosphere, 9.2.17, page 30

Tisch Environmental, Inc. 145 South Miami Avenue Village of Cleves, OH 45002

www.tisch-env.com

TOLL FREE: (877)263-7610

FAX: (513)467-9009

AECOM Asia Company Limited Tisch TSP Mass Flow Controlled High Volume Air Sampler Field Calibration Report

Station	Block B, Merit In	dustrial Centre (E-A14a)	Operator:			
Cal. Date:	25/5/2020			Next Due Date: 25/7/2020			- %
Model No.:	TE-5170			Serial No. 10380			
Equipment No.:	A-001-15T	_			-		-
			Ambient	Condition			
Temperature	e, Ta (K)	303	Pressure,	Pa (mmHg)		756.5	
				, ,,		100000000000000000000000000000000000000	
		C	rifice Transfer St	andard Information	n		
Serial I	No:	988	Slope, mc	1.98	3356	Intercept, bc	-0.0259
Last Calibrati	ion Date:	6-Jun-19		may Ostd + ha	- III v. (Do/760)	(200/TE-)1 ^{1/2}	
Next Calibrat	ion Date:	6-Jun-20		mc x Qstd + bc =	= [H X (Pa//60) X	(298/1a)j	
			Calibration of	TSP Sampler			
			Orfice	Tor Campier	HV:	S Flow Recorder	100001200
Resistance Plate No.	DH (orifice), in. of water	[DH x (Pa/760) x (298/Ta)] ^{1/2}		Qstd (m³/min) X -	Flow Recorder Reading (CFM)	Continuous Flow Recorde Reading IC (CFM) Y-axis	
18	7.1		2.64	1.34	46.0	45.51	
13	6.1		2.44	1.25	41.0	40.57	
10	5.0		2.21	1.13	35.0	34.63	
7	3.8		1.93	0.99	29.0	28.69	
5	2.8		1.66	0.85	22.0	21.77	
By Linear Regress Slope , mw = Correlation Coeffic	47.4601	_ 0.	9988	Intercept, bw =	-18.4	1359	-
If Correlation Coeffi	icient < 0.990, ch	eck and recalibra	ate.				
			Set Point 0	Calculation			
rom the TSP Field	Calibration Curve	e, take Qstd = 1.3					
rom the Regression	n Equation, the "	Y" value accordir	ig to				
		mw x	Qstd + bw = IC x	[(Pa/760) x (298/Ta)] ^{1/2}		
herefore, Set Point	; IC = (mw x Qst	d + bw) x [(760	/ Pa) x (Ta / 298))] ^{1/2} =	_	43.72	-8
Remarks:							
omains.					*		
QC Reviewer:	1.15		Signature:	R		Date: つメ / ×	-10-



RECALIBRATION **DUE DATE:**

June 5, 2021

Pertificate o Calibration

Calibration Certification Information

Cal. Date: June 5, 2020

Rootsmeter S/N: 438320

Ta: 295

°K

Operator: Jim Tisch

Pa: 748.0

mm Hg

Calibration Model #: TE-5025A

Calibrator S/N: 0988

Run	Vol. Init (m3)	Vol. Final (m3)	ΔVol. (m3)	ΔTime (min)	ΔP (mm Hg)	ΔH (in H2O)
1	1	2	1	1.3610	3.2	2.00
2	3	4	1	0.9700	6.4	4.00
3	5	6	1	0.8630	7.9	5.00
4	7	8	1	0.8240	8.8	5.50
5	9	10	1	0.6800	12.9	8.00

Data Tabulation										
Vstd	Qstd	$\sqrt{\Delta H \left(\frac{Pa}{Pstd} \right) \left(\frac{Tstd}{Ta} \right)}$		Qa	√∆H(Ta/Pa)					
(m3)	(x-axis)	(y-axis)	Va	(x-axis)	(y-axis)					
0.9900	0.7274	1.4101	0.9957	0.7316	0.8881					
0.9858	1.0162	1.9943	0.9914	1.0221	1.2560					
0.9838	1.1399	2.2296	0.9894	1.1465	1.4042					
0.9826	1.1924	2.3385	0.9882	1.1993	1.4728					
0.9771	1.4369	2.8203	0.9828	1.4452	1.7762					
	m=	1.98556		m=	1.24332					
QSTD	b=	-0.03069	QA	b=	-0.01933					
~	r=			r=	0.99996					

Calculation	ns		
Vstd= ΔVol((Pa-ΔP)/Pstd)(Tstd/Ta)	Va= ΔVol((Pa-ΔP)/Pa)		
Qstd= Vstd/ΔTime	Qa= Va/∆Time		
For subsequent flow ra	te calculations:		
Qstd= $1/m \left(\left(\sqrt{\Delta H \left(\frac{Pa}{Pstd} \right) \left(\frac{Tstd}{Ta} \right)} \right) - b \right)$	$Qa = 1/m \left(\left(\sqrt{\Delta H \left(T_a/P_a \right)} \right) - b \right)$		

	Standard Conditions	
Tstd:	298.15 °K	
Pstd:	760 mm Hg	
	Key	
ΔH: calibrator	manometer reading (in H2O)	
ΔP: rootsmete	er manometer reading (mm Hg)	
Ta: actual abs	olute temperature (°K)	
Pa: actual bar	ometric pressure (mm Hg)	
b: intercept		
m: slope		_

RECALIBRATION

US EPA recommends annual recalibration per 1998 40 Code of Federal Regulations Part 50 to 51, Appendix B to Part 50, Reference Method for the Determination of Suspended Particulate Matter in the Atmosphere, 9.2.17, page 30

Tisch Environmental, Inc. 145 South Miami Avenue Village of Cleves, OH 45002

www.tisch-env.com

TOLL FREE: (877)263-7610

FAX: (513)467-9009

AECOM Asia Company Limited <u>Tisch TSP Mass Flow Controlled High Volume Air Sampler</u> <u>Field Calibration Report</u>

Station	Block B, Merit Industrial Centre (E-A14a)			Operator:	Choi W	Choi Wing Ho		
Cal. Date:	24/7/2020			Next Due Date:		2020	•	
Model No.:	TE-5170			Serial No.		380	,	
Equipment No.:	A-001-15T	_					i	
			Ambient	Condition	Alex Survey			
Temperature	e, Ta (K)	305	Pressure,	Pa (mmHg)		755.0	C. 42188.20.20	
		C	rifice Transfer Sta	andard Information				
Serial I	No:	988	Slope, mc	1.98	3556	Intercept, bc	-0.0306	
Last Calibrat	ion Date:	5-Jun-20		Ootel I be	III (D- /7(0)	(200 / 17) 1/2		
Next Calibrat	tion Date:	5-Jun-21		mc x Qsta + bc =	= [H x (Pa/760) x	(298/Ta)]***		
nacional de la companya de la compa			Calibration of	TSP Sampler	Person essent and	100 STP 31878	- 1342 - 1473	
26 S P. C. C. C. W. S. C. W. S	<u> </u>	assa saktatanas C	Orfice	TOP Gamplei	HV	S Flow Recorder	Service and	
Resistance Plate		1			1100			
No.	DH (orifice), in. of water	[DH x (Pa/760) x (298/Ta)] ^{1/2}		Qstd (m³/min) X - axis	Flow Recorder Reading (CFM)	Continuous Flow Recorder Reading IC (CFM) Y-axis		
18	7.2	2.64		1.35	46.0	45.32		
13	6.0		2.41	1.23	40.0	39.41		
10	5.1		2.22	1.14	35.0	34.48		
7	4.0		1.97		29.0	28.57		
5	3.0		1.71	0.87	22.0	21.67		
By Linear Regress Slope , mw = Correlation Coeffic	49.7892	0.	9996	Intercept, bw =	-21.8	3371		
If Correlation Coeff	ficient < 0.990, ch	neck and recalibra	ate.					
			Set Point (Calculation			X 2 3 78 9 15	
rom the TSP Field	Calibration Curv	e. take Ostd = 1.3	the party of the same of the s	ALARKANA CARA	To take the particular trans		E.S. 2015[85,172]	
From the Regressio								
			.5					
		mwo	Qstd + bw = IC x	[(Pa/760) x (298/Ta	a)] ^{1/2}			
				. , ,				
herefore, Set Poin	t; IC = (mw x Qs	td + bw) x [(760	/Pa)x(Ta/298)] ^{1/2} =		43.53		
							<u> </u>	
Remarks:								
cillaiks.								
	K CUB			2 -1			1.	
QC Reviewer:V	US OFIN	<u>~</u>	Signature:	1 `		Date: 24/7	12020	

EQUIPMENT CALIBRATION RECORD

Model Equipr	acturer/Brand: No.: ment No.: ivity Adjustment	Scale Settir		Laser Du SIBATA LD-3 A.005.07 557 CPN	а	tor		
Opera	tor:		_1	Mike She	k (MSKN	1)		
Standa	rd Equipment	, , , , , , , , , , , , , , , , , , , ,						
	e: No.:	Series Contr Senso 1 May	or: 120 / 2020	/ing Seco 0AB21989 0C14365	ndary Sc 99803 99803	K₀: _12500		
Calibra	tion Result							
Sensit	tivity Adjustment tivity Adjustment					557 CP		
Hour	Date (dd-mm-yy)	Tin	ne	Amb Cond Temp (°C)		Concentration ¹ (mg/m ³) Y-axis	Total Count ²	Count/ Minute ³ X-axis
1	02-05-20	09:15 -	10:15	26.7	77	0.04836	1945	32.42
2	02-05-20	10:15 -	11:15	26.7	77	0.05134	2056	34.27
3	02-05-20 02-05-20	11:15 - 12:15 -	12:15	26.8 26.8	77 77	0.05331 0.05535	2130 2214	35.50 36.90
Note:	Monitoring of 2. Total Count Count/minut	data was me was logged te was calcu	easured by I by Laser I	Rupprec Dust Mon	ht & Pata itor	ashnick TEOM®	2217	7 00.00
Slope	ar Regression of (K-factor): lation coefficient:		0.0015 0.9976					
Validit	ty of Calibration I	Record:	2 May 202	21				
Remark	(S:	2-121 - 1114 - 1111 - 1						
		,					æ	ř
QC R	eviewer: YW F	-ung	Signa	ture:	1/	Date	e: _04 Ma	y 2020

EQUIPMENT CALIBRATION RECORD

Type: Manufacturer/Brand: Model No.: Equipment No.: Sensitivity Adjustment Scale Setting:					Laser Du SIBATA LD-3 A.005.09a 797 CPN	9	tor		
Operat	tor:				Mike She	k (MSKN	1)		
Standar	rd Equipment	98 - (0500001)						Transfer of the second	
Equipr Venue Model Serial	ment: : No.:	Cyb Ser Cor Ser		(Pui Y)0AB 140 120	ashnick Tring Secon	ndary So 19803	chool) K _o : _1250	00	
*Remarl	ks: Recommend	ed interva	l for ha	ırdwar	e calibrat	ion is 1 y	/ear		
Calibra	tion Result		- W						
Sensit	ivity Adjustment ivity Adjustment							CPM CPM	
Hour	Date (dd-mm-yy)	7	ime		Amb Cond Temp (°C)		Concentration (mg/m³) Y-axis	Total Count ²	Count/ Minute ³ X-axis
1	02-05-20	09:45	- 10	0:45	26.7	77	0.04884	1956	32.60
2	02-05-20	10:45		1:45	26.7	77	0.05157	2070	34.50
3	02-05-20	11:45		2:45	26.8	77	0.05355	2158	35.97
4	02-05-20	12:45		3:45	26.8	77	0.05593	2241	37.35
Slope Correl	1. Monitoring of 2. Total Count 3. Count/minut ar Regression of (K-factor): ation coefficient: y of Calibration I	was logg te was cal Y or X	0.00 0.99	aser [d by (T	Oust Mon Fotal Cou	itor	ashnick TEOM®		
Remark	SS:			5					
QC R	eviewer: _ <i>YW F</i>	ung		Signa	ture:	n	р	ate: _04 Ma	ay 2020



綜 合 試 驗 有 限 公 司 SOILS & MATERIALS ENGINEERING CO., LTD.

港 黄 竹 坑 道 3 7 號 利 達 中 心 1 2 樓 12/F., Leader Centre, 37 Wong Chuk Hang Road, Aberdeen, Hong Kong. E-mail: smec@cigismec.com Website: www.cigismec.com

Tel: (852) 2873 6860 Fax: (852) 2555 7533



CERTIFICATE OF CALIBRATION

Certificate No.:

19CA0912 01

Page

Item tested

Description: Manufacturer: Sound Level Meter (Type 1)

Microphone

Type/Model No.:

B&K 2238

B&K 4188

Serial/Equipment No.:

2800927

2791211

Adaptors used:

Item submitted by

Customer Name:

AECOM ASIA CO., LTD.

Address of Customer:

Request No. Date of receipt:

12-Sep-2019

Date of test:

16-Sep-2019

Reference equipment used in the calibration

Description:

Model:

Serial No.

Expiry Date:

Traceable to:

Multi function sound calibrator

B&K 4226

2288444

23-Aug-2020

CIGISMEC

Signal generator

DS 360

61227

26-Dec-2019

CEPREI

Ambient conditions

Temperature:

Relative humidity:

21 ± 1 °C 55 ± 10 %

Air pressure:

1000 ± 5 hPa

Test specifications

The Sound Level Meter has been calibrated in accordance with the requirements as specified in BS 7580: Part 1: 1997 and the lab calibration procedure SMTP004-CA-152

The electrical tests were performed using an electrical signal substituted for the microphone which was removed and 2 replaced by an equivalent capacitance within a tolerance of +20%

The acoustic calibration was performed using an B&K 4226 sound calibrator and corrections was applied for the difference between the free-field and pressure responsess of the Sound Level Meter.

Test results

This is to certify that the Sound Level Meter conforms to BS 7580: Part 1: 1997 for the conditions under which the test was performed.

Details of the performed measurements are presented on page 2 of this certificate.

Jung

Actual Measurement data are documented on worksheets

Approved Signatory:

Date:

16-Sep-2019

Company Chop:

The results reported in this certificate refer to the condition of the instrument on the date of calibration and carry no implication regarding the long-term stability of the instrument.

© Soils & Materials Engineering Co., Ltd

Form No.CARP152-1/Issue 1/Rev.C/01/02/2007



綜合試驗有限公司 SOILS & MATERIALS ENGINEERING CO., LTD.

香港 黄 竹 坑 道 3 7 號 利 達 中 心 1 2 樓 12/F., Leader Centre, 37 Wong Chuk Hang Road, Aberdeen, Hong Kong. E-mail: smec@cigismec.com Website: www.cigismec.com Tel: (852) 2873 6860 Fax: (852) 2555 7533



CERTIFICATE OF CALIBRATION

(Continuation Page)

Certificate No.:

19CA0912 01

Page

2

2

1, Electrical Tests

The electrical tests were performed using an equivalent capacitance substituted for the microphone. The results are given in below with test status and the estimated uncertainties. The "Pass" means the result of the test is inside the tolerances stated in the test specifications. The "-" means the result of test is outside these tolerances.

Test:	Subtest:	Status:	Expanded Uncertanity (dB)	Coverage Factor
Self-generated noise	A	Pass	0.3	
Janes garrer area mores	С	Pass	1.0	2.1
	Lin	Pass	2.0	2.2
Linearity range for Leq	At reference range, Step 5 dB at 4 kHz	Pass	0.3	
	Reference SPL on all other ranges	Pass	0.3	
	2 dB below upper limit of each range	Pass	0.3	
	2 dB above lower limit of each range	Pass	0.3	
Linearity range for SPL	At reference range, Step 5 dB at 4 kHz	Pass	0.3	
Frequency weightings	Α	Pass	0.3	
	С	Pass	0.3	
	Lin	Pass	0.3	
Time weightings	Single Burst Fast	Pass	0.3	
	Single Burst Slow	Pass	0.3	
Peak response	Single 100µs rectangular pulse	Pass	0.3	
R.M.S. accuracy	Crest factor of 3	Pass	0.3	
Time weighting I	Single burst 5 ms at 2000 Hz	Pass	0.3	
	Repeated at frequency of 100 Hz	Pass	0.3	
Time averaging	1 ms burst duty factor 1/103 at 4kHz	Pass	0.3	
	1 ms burst duty factor 1/104 at 4kHz	Pass	0.3	
Pulse range	Single burst 10 ms at 4 kHz	Pass	0.4	
Sound exposure level	Single burst 10 ms at 4 kHz	Pass	0.4	
Overload indication	SPL	Pass	0.3	
	Leq	Pass	0.4	

2, Acoustic tests

The complete sound level meter was calibrated on the reference range using a B&K 4226 acoustic calibrator with 1000Hz and SPL 94 dB. The sensitivity of the sound level meter was adjusted. The test result at 125 Hz and 8000 Hz are given in below with test status and the estimated uncertainties.

Test:	Subtest	Status	Expanded Uncertanity (dB)	Coverage Factor
Acoustic response	Weighting A at 125 Hz	Pass	0.3	
	Weighting A at 8000 Hz	Pass	0.5	

3, Response to associated sound calibrator

N/A

The expanded uncertainties have been calculated in accordance with the ISO Publication "Guide to the expression of uncertainty in measurement", and gives an interval estimated to have a level of confidence of 95%. A coverage factor of 2 is assumed unless explicitly stated.

Calibrated by:

Date:

1/

Fung Chi Yip 16-Sep-2019 End -

Checked by:

Date:

Shek Kwong Tal 16-Sep-2019

The standard(s) and equipment used in the calibration are traceable to national or international recognised standards and are calibrated on a schedule to maintain the required accuracy level.

© Soils & Materials Engineering Co., Ltd.

Form No.CARP152-2/Issue 1/Rev.C/01/02/2007



綜合試驗有限公司 SOILS & MATERIALS ENGINEERING CO., LTD.

香港 黄 竹 坑 道 3 7 號 利 達 中 心 1 2 樓 12/F., Leader Centre, 37 Wong Chuk Hang Road, Aberdeen, Hong Kong. E-mail: smec@cigismec.com Website: www.cigismec.com Tel: (852) 2873 6860 Fax: (852) 2555 7533



CERTIFICATE OF CALIBRATION

Certificate No.:

20CA0324 01

Page:

of

2

Item tested

Description:

Acoustical Calibrator (Class 1)

Manufacturer:

MVI

Type/Model No.:

CAL21

Serial/Equipment No.:

34113610(2011) / N.004.11

Adaptors used:

Yes (BAC21)

Item submitted by

Curstomer:

AECOM ASIA CO., LTD.

Address of Customer:

-

Request No.: Date of receipt:

24-Mar-2020

Date of test:

25-Mar-2020

Reference equipment used in the calibration

Description:	Model:	Serial No.	Expiry Date:	Traceable to:
Lab standard microphone	B&K 4180	2341427	03-May-2020	SCL
Preamplifier	B&K 2673	2239857	17-May-2020	CEPREI"
Measuring amplifier	B&K 2610	2346941	05-Jun-2020	CEPREI
Signal generator	DS 360	33873	10-May-2020	CEPREI
Digital multi-meter	34401A	US36087050	08-May-2020	CEPREI
Audio analyzer	8903B	GB41300350	13-May-2020	CEPREI
Universal counter	53132A	MY40003662	10-May-2020	CEPREI

Ambient conditions

Temperature:

22 ± 1 °C

Relative humidity:

55 ± 10 %

Air pressure:

1005 ± 5 hPa

Test specifications

- The Sound Calibrator has been calibrated in accordance with the requirements as specified in IEC 60942 1997 Annex B and the lab calibration procedure SMTP004-CA-156.
- 2, The calibrator was tested with its axis vertical facing downwards at the specific frequency using insert voltage technique.
- 3, The results are rounded to the nearest 0.01 dB and 0.1 Hz and have not been corrected for variations from a reference pressure of 1013.25 hectoPascals as the maker's information indicates that the instrument is insensitive to pressure changes.

Test results

This is to certify that the sound calibrator conforms to the requirements of annex B of IEC 60942: 1997 for the conditions under which the test was performed. This does not imply that the sound calibrator meets IEC 60942 under any other conditions.

Details of the performed measurements are presented on page 2 of this certificate.

Feng

Approved Signatory:

Date:

26-Mar-2020

Company Chop:

综合試驗 college and college and

Comments: The results reported in this certificate refer to the condition of the instrument on the date of calibration and carry no implication regarding the long-term stability of the instrument.

© Soils & Materials Engineering Co., Ltd

Form No CARP156-1/Issue 1/Rev.D/01/03/2007



綜合試驗有限公司 SOILS & MATERIALS ENGINEERING CO., LTD.

香港 黄竹坑 道 3 7 號 利 達 中 心 1 2 樓 12/F., Leader Centre, 37 Wong Chuk Hang Road, Aberdeen, Hong Kong. E-mail: smec@cigismec.com Website: www.cigismec.com Tel: (852) 2873 6860 Fax: (852) 2555 7533



CERTIFICATE OF CALIBRATION

(Continuation Page)

Certificate No.:

20CA0324 01

Page:

2

2

1, Measured Sound Pressure Level

The output Sound Pressure Level in the calibrator head was measured at the setting and frequency shown using a calibrated laboratory standard microphone and insert voltage technique. The results are given in below with the estimated uncertainties.

(Output level in dB re 20 µPa) Frequency Output Sound Pressure Measured Output Estimated Expanded Shown Level Setting Sound Pressure Level Uncertainty Hz dB dB dB 1000 94.00 94.14 0.10

2, Sound Pressure Level Stability - Short Term Fluctuations

The Short Term Fluctuations was determined by measuring the maximum and minimum of the fast weighted DC output of the B&K 2610 measuring amplifier over a 20 second time interval as required in the standard. The Short Term Fluctuation was found to be:

At 1000 Hz

STF = 0.014 dB

Estimated expanded uncertainty

0.005 dB

3, Actual Output Frequency

The determination of actual output frequency was made using a B&K 4180 microphone together with a B&K 2673 preamplifier connected to a B&K 2610 measuring amplifier. The AC output of the B&K 2610 was taken to an universal counter which was used to determine the frequency averaged over 20 second of operation as required by the standard. The actual output frequency at 1 KHz was:

At 1000 Hz

Actual Frequency = 1002.6 Hz

Estimated expanded uncertainty

0.1 Hz

Coverage factor k = 2.2

4, Total Noise and Distortion

For the Total Noise and Distortion measurement, the unfiltered AC output of the B&K 2610 measuring amplifier was connected to an Agilent Type 8903 B distortion analyser. The TND result at 1 KHz was:

At 1000 Hz

TND = 1.5 %

Estimated expanded uncertainty

0.7 %

The expanded uncertainties have been calculated in accordance with the ISO Publication "Guide to the expression of uncertainty in measurement", and gives an interval estimated to have a level of confidence of 95%. A coverage factor of 2 is assumed unless explicitly stated.

Calibrated by:

End

zanorated by

Fung Chi Yip Checked by

Date: 25-Mar-2020

Date:

Shek Kwong Tat 26-Mar-2020

The standard(s) and equipment used in the calibration are traceable to national or international recognised standards and are calibrated on a schedule to maintain the required accuracy level.

© Soils & Materials Engineering Co., Ltd

Form No.CARP156-2/Issue 1/Rev.C/01/05/2005

APPENDIX F

EM&A Monitoring Schedules

Central Kowloon Route – Kai Tak West Impact Environmental Monitoring Schedule for July 2020

Sunday	Monday	Tuesday	Wednesday	Thursday	Friday	Saturday
			1-Jul	2-Jul	3-Jul	4-Jul
				24-hour TSP		
				1-hour TSP		
				Noise		
5-Jul	6-Jul	7-Jul		9-Jul	10-Jul	11-Jul
			24-hour TSP			
			1-hour TSP			
			Noise			
12-Jul	13-Jul		15-Jul	16-Jul	17-Jul	18-Jul
		24-hour TSP				
		1-hour TSP				
		Noise				
40 11	20 1.4	24 1.1	22 1.4	22 1.4	24 1.1	25 1.4
19-Jul	20-Jul 24-hour TSP	21-Jul	22-Jul	23-Jul	24-Jul	
						24-hour TSP
	1-hour TSP Noise					1-hour TSP
	ivoise					
26-Jul	27-Jul	28-Jul	29-Jul	30-Jul	31-Jul	
20-341	21-Jul	28 - 3ul	29-301	30-341	24-hour TSP	
					1-hour TSP	
					Noise	
					140136	
T	<u> </u>					

The schedule is subject to change due to unforeseeable circumstances (e.g. adverse weather, etc)

Air Quality Monitoring Station

E-A14a: Block B of Merit Industrial Centre

Noise Monitoring Stations

E-N12a: 19 Hing Yan Street

E-N21a: Block B of Merit Industrial Centre

Monitoring Frequency

24-hour TSP: Once every 6 days

1-hour TSP: 3 times every 6 days (as required in case of complaints)

Monitoring Frequency

Once per week

Central Kowloon Route - Kai Tak West **Tentative Impact Environmental Monitoring Schedule for August 2020**

Sunday	Monday	Tuesday	Wednesday	Thursday	Friday	Saturday
						1-Aug
2-Aug	3-Aug	4-Aug	5-Aug	6-Aug	7-Aug	8-Aug
Z-Aug	3-Aug	T -Aug	J-Aug	24-hour TSP	7-Aug	0-Aug
				1-hour TSP		
				Noise		
9-Aug	10-Aug	11-Aug	12-Aug	13-Aug	14-Aug	15-Aug
			24-hour TSP			
			1-hour TSP			
			Noise			
16-Aug	17-Aug	18-Aug	19-Aug	20-Aug	21-Aug	22-Aug
S	Š	24-hour TSP	V	3	<u> </u>	<u> </u>
		1-hour TSP				
		Noise				
00.4	64.4	05.4	22.4	07.4	20.4	00.4
23-Aug	24-Aug	25-Aug	26-Aug	27-Aug	28-Aug	29-Aug
	24-hour TSP 1-hour TSP					24-hour TSP 1-hour TSP
	Noise					1-110ul 13F
	140100					
30-Aug	31-Aug					
The achadula is subject to sh						

The schedule is subject to change due to unforeseeable circumstances (e.g. adverse weather, etc)

Air Quality Monitoring Station

Block B of Merit Industrial Centre E-A14a:

Noise Monitoring Stations

19 Hing Yan Street E-N12a:

Block B of Merit Industrial Centre E-N21a:

Monitoring Frequency

24-hour TSP: Once every 6 days

1-hour TSP: 3 times every 6 days (as required in case of complaints)

Monitoring Frequency

Once per week

APPENDIX G

Air Quality Monitoring Results and their Graphical Presentations

Appendix G Air Quality Monitoring Results

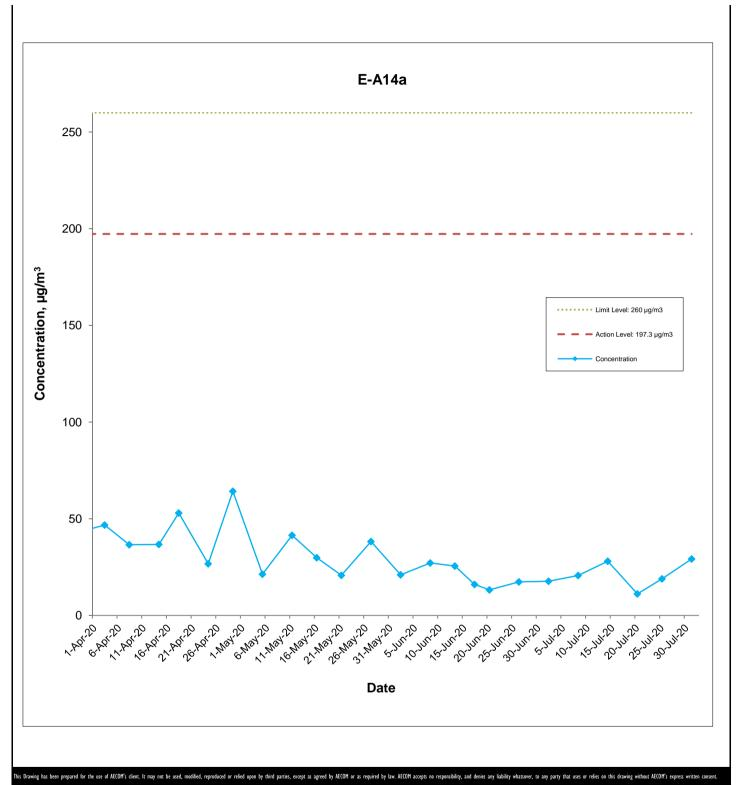
24-hour TSP Monitoring Results at Station E-A14a (Block B, Merit Industrial Centre)

,	Weather	Air	Atmospheric	Flow R	ate (m³/min.)	Av. flow	Total vol.	Filter W	eight (g)	Particulate	Elaps	e Time	Sampling	Conc.
Date	Condition	Temp. (°C)	Pressure (hPa)	Initial	Final	(m³/min)	(m ³)	Initial	Final	weight(g)	Initial	Final	Time(hrs.)	(µg/m³)
2-Jul-20	Cloudy	30.2	1005.1	1.33	1.33	1.33	1916.6	2.8276	2.8615	0.0339	9858.33	9882.33	24.00	17.7
8-Jul-20	Fine	30.0	1007.1	1.33	1.33	1.33	1916.6	2.8058	2.8454	0.0396	9882.33	9906.33	24.00	20.7
14-Jul-20	Sunny	30.6	1006.5	1.33	1.33	1.33	1916.6	2.8951	2.9488	0.0537	9906.33	9930.33	24.00	28.0
20-Jul-20	Sunny	29.9	1009.5	1.33	1.33	1.33	1916.6	2.8529	2.8743	0.0214	9930.33	9954.33	24.00	11.2
25-Jul-20	Sunny	30.7	1007.3	1.33	1.33	1.33	1916.6	2.6551	2.6914	0.0363	9954.33	9978.33	24.00	18.9
31-Jul-20	Cloudy	27.9	1004.2	1.33	1.33	1.33	1916.6	2.6782	2.7342	0.0560	9978.33	10002.33	24.00	29.2
													Average	20.9
													Minimum	11.2
													Maximum	29.2

Appendix G Air Quality Monitoring Results

1-hour TSP Monitoring Results at Station E-A14a (Block B, Merit Industrial Centre)

	Start		1st Hour	2nd Hour	3rd Hour
	Time	Weather	Conc.	Conc.	Conc.
Date	(hh:mm)	Condition	(µg/m³)	(µg/m³)	(µg/m³)
2-Jul-20	10:00	Cloudy	60.3	60.8	61.2
8-Jul-20	10:15	Fine	61.1	62.0	58.8
14-Jul-20	14:00	Sunny	62.8	63.4	61.9
20-Jul-20	13:30	Sunny	59.5	58.7	61.1
25-Jul-20	13:45	Sunny	62.6	60.7	62.9
31-Jul-20	9:05	Cloudy	59.7	59.9	60.3
				Average	61.0
				Min	58.7
				Max	63.4

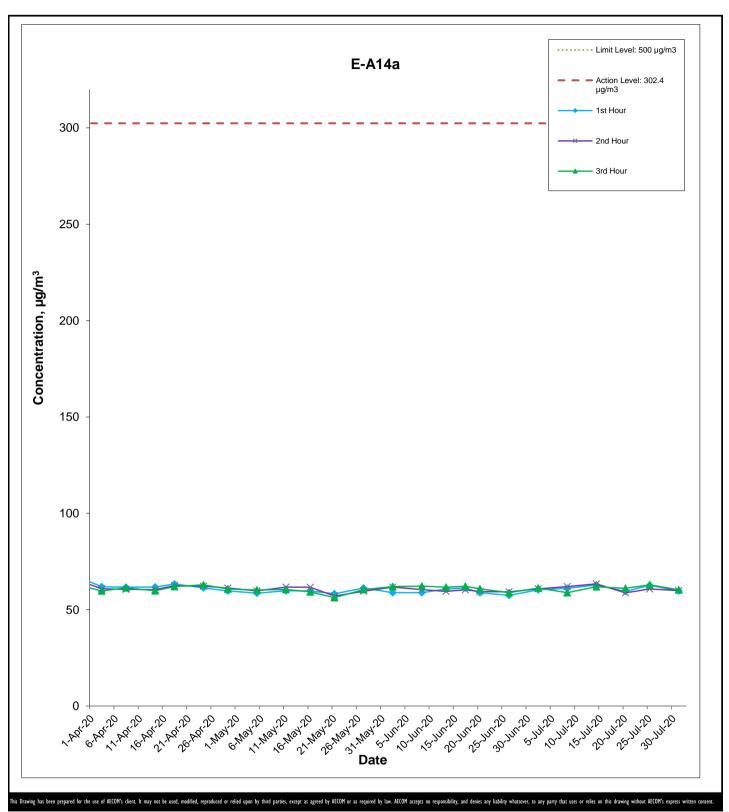


Central Kowloon Route - Kai Tak West (Contract No. HY/2014/07)



Graphical Presentation of Impact 24-hour TSP Monitoring Results

Date: August 2020 Appendix G



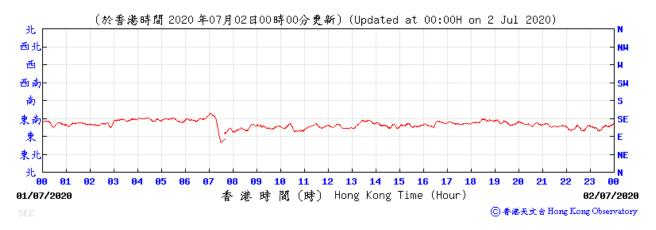
Central Kowloon Route - Kai Tak West (Contract No. HY/2014/07)

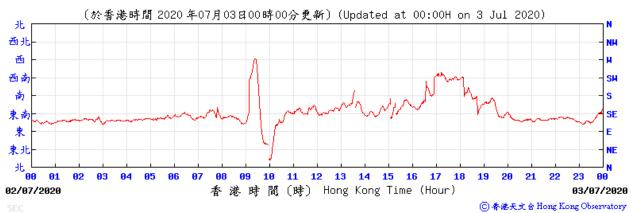


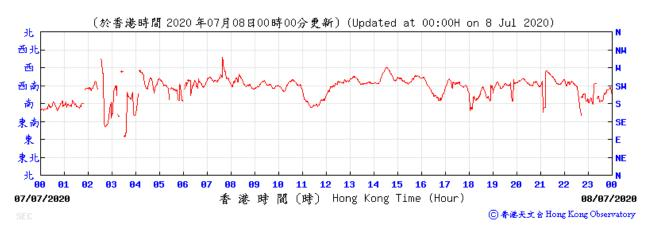
Graphical Presentation of Impact 1-hour TSP Monitoring Results

Date: August 2020 Appendix G

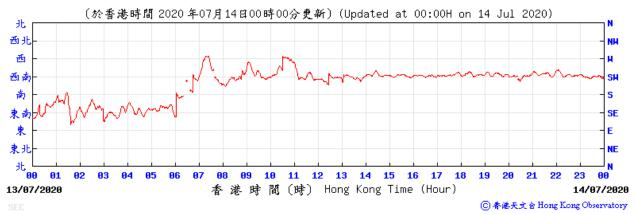
Data of Wind Direction Extracted from Kai Tak Wind Station of the Hong Kong Observatory

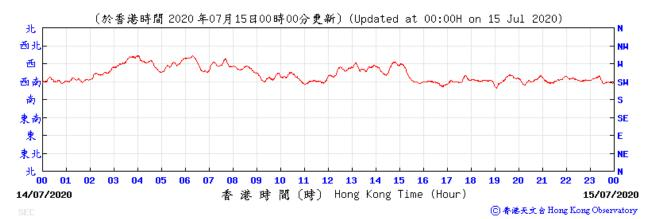






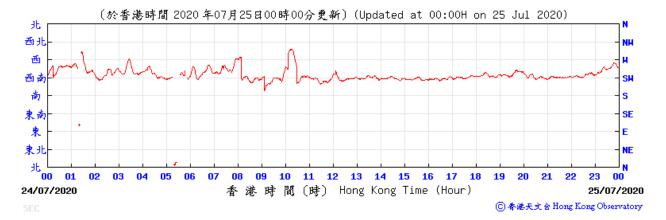




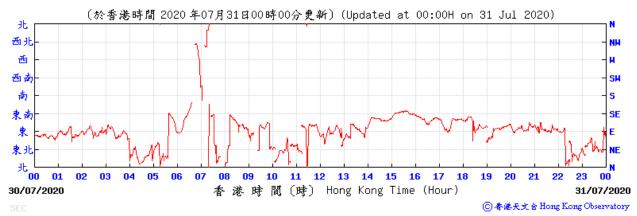


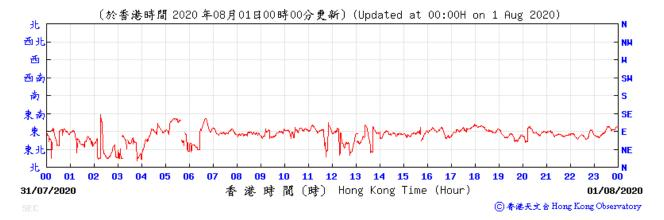




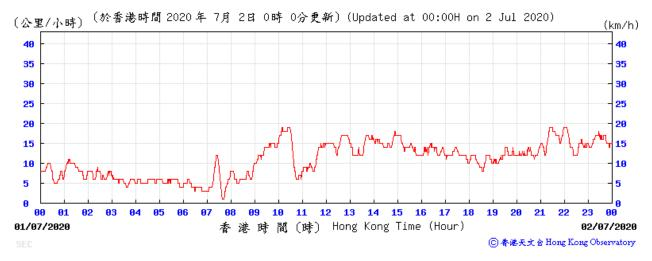


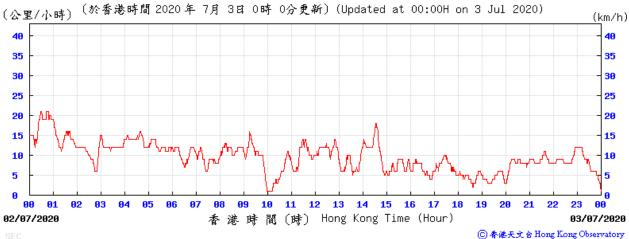


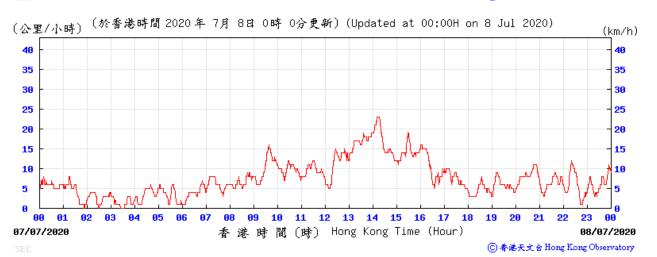




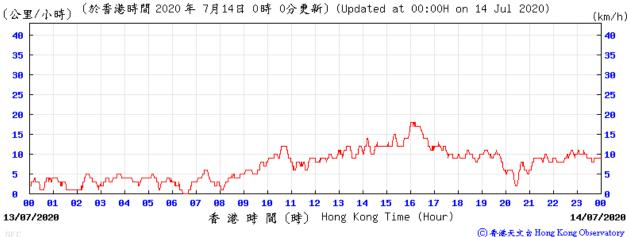
Data of Wind Speed Extracted from Kai Tak Wind Station of the Hong Kong Observatory

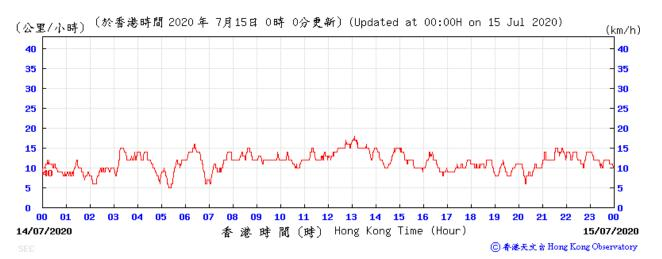


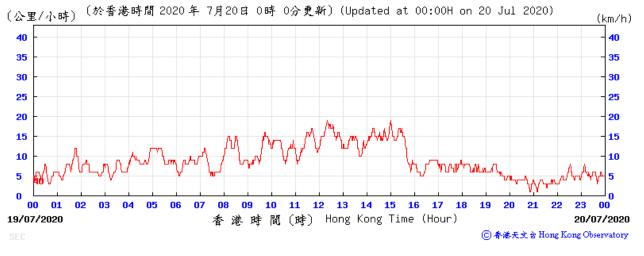




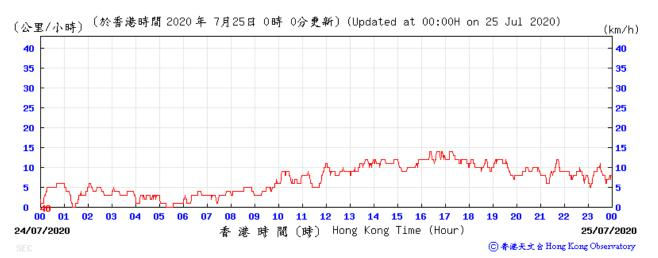


















APPENDIX H

Noise Monitoring Results and their Graphical Presentations

Appendix H Regular Construction Noise Monitoring Results

Daytime Noise Monitoring Results at Station E-N12a (19 Hing Yan Street)

Date	Weather	Nois	e Level for	· 30-min, d	B(A) ⁺	Limit Level,	Exceedance
Date	Condition	Time	L90	L10	Leq	dB(A)	(Y/N)
2-Jul-20	Cloudy	10:50	64.3	68.1	66.5	75	N
8-Jul-20	Fine	11:15	64.7	68.0	66.5	75	N
14-Jul-20	Sunny	11:25	64.0	68.5	67.6	75	N
20-Jul-20	Sunny	15:00	64.7	67.6	66.3	75	N
31-Jul-20	Cloudy	10:40	66.2	68.0	67.1	75	N

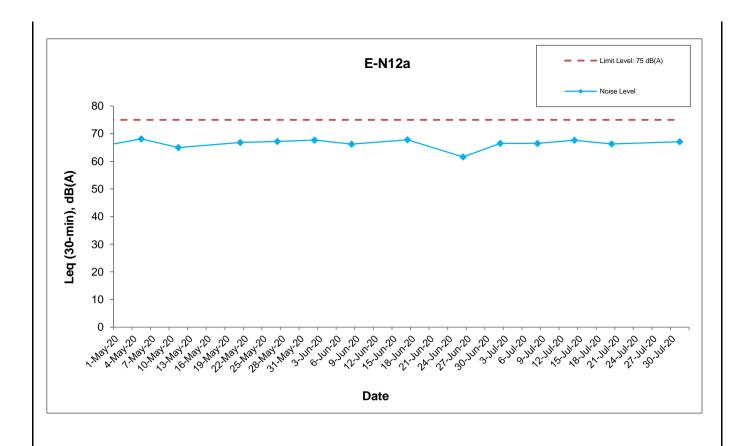
Daytime Noise Monitoring Results at Station E-N21a (Block B of Merit Industrial Centre)

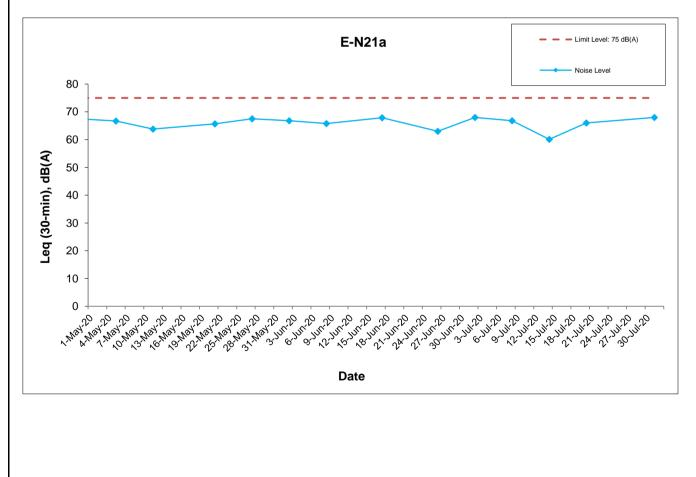
Б. (Weather Condition	Nois	e Level for	^r 30-min, d	B(A) #	Limit Level,	Exceedance
Date		Time	L90	L10	Leq	dB(A)	(Y/N)
2-Jul-20	Cloudy	10:05	67.2	68.9	68.0	75	N
8-Jul-20	Fine	10:20	63.9	68.5	66.8	75	N
14-Jul-20	Sunny	13:45	58.5	60.5	60.1	75	N
20-Jul-20	Sunny	14:10	63.8	67.2	66.0	75	N
31-Jul-20	Cloudy	9:20	67.1	68.9	68.0	75	N

⁺ - Façade measurement.

^{# -} A correction of +3dB(A) was made to the free field measurement.

^{* -} Limit Level of 70dB(A) applies to education institutes while 65dB(A) applies during school





This Drawing has been prepared for the use of AECON's client. It may not be used, modified, reproduced or relied upon by third parties, except as agreed by AECON or as required by Central Kowloon Route - Kai Tak West (Contract No. HY/2014/07)

Date: August 2020



APPENDIX I

Event Action Plan

Appendix I Event Action Plan

Event / Action Plan for Construction Dust Monitoring

EVENT		AC	TION	
EVENT	ET	IEC	ER	Contractor
ACTION LEVEL	·			
Exceedance for one sample	 Inform the Contractor, IEC and ER; Discuss with the Contractor and IEC on the remedial measures required; Repeat measurement to confirm findings; Increase monitoring frequency 	Check monitoring data submitted by the ET; Check Contractor's working method; Review and advise the ET and ER on the effectiveness of the proposed remedial measures.	Confirm receipt of notification of exceedance in writing.	Identify source(s), investigate the causes of exceedance and propose remedial measures; Implement remedial measures; Amend working methods agreed with the ER as appropriate.
Exceedance for two or more consecutive samples	1. Inform the Contractor, IEC and ER; 2. Discuss with the ER, IEC and Contractor on the remedial measures required; 3. Repeat measurements to confirm findings; 4. Increase monitoring frequency to daily; 5. If exceedance continues, arrange meeting with the IEC, ER and Contractor; 6. If exceedance stops, cease additional monitoring.	 Check monitoring data submitted by the ET; Check Contractor's working method; Review and advise the ET and ER on the effectiveness of the proposed remedial measures. 	Confirm receipt of notification of exceedance in writing; Review and agree on the remedial measures proposed by the Contractor; Supervise Implementation of remedial measures.	 Identify source and investigate the causes of exceedance; Submit proposals for remedial measures to the ER with a copy to ET and IEC within three working days of notification; Implement the agreed proposals; Amend proposal as appropriate.

Gammon Construction Limited Central Kowloon Route – Kai Tak West

Appendix I Event Action Plan

Appendix I	Event Action Plan								
EVENT	ACTION								
EVENT	ET	IEC	ER	Contractor					
LIMIT LEVEL Exceedance for one sample	Inform the Contractor, IEC, EPD and ER; Repeat measurement to confirm findings; Increase monitoring frequency to daily; Discuss with the ER, IEC and contractor on the remedial measures and assess the effectiveness.	Check monitoring data submitted by the ET; Check the Contractor's working method; Discuss with the ET, ER and Contractor on possible remedial measures; Review and advise the ER and ET on the effectiveness of Contractor's remedial measures.	Confirm receipt of notification of exceedance in writing; Review and agree on the remedial measures proposed by the Contractor; Supervise implementation of remedial measures.	Identify source(s) and investigate the causes of exceedance; Take immediate action to avoid further exceedance; Submit proposals for remedial measures to ER with a copy to ET and IEC within three working days of notification; Implement the agreed proposals; Amend proposal if appropriate.					
Exceedance for two or more consecutive samples	 Notify Contractor, IEC, EPD and ER; Repeat measurement to confirm findings; Increase monitoring frequency to daily; Carry out analysis of the Contractor's working procedures with the ER to determine possible mitigation to be implemented; Arrange meeting with the IEC and ER to discuss the remedial measures to be taken; Review the effectiveness of the Contractor's remedial measures and keep IEC, EPD and ER informed of the results; If exceedance stops, cease additional monitoring. 	 Check monitoring data submitted by the ET; Check the Contractor's working method; Discuss with ET, ER, and Contractor on the potential remedial measures; Review and advise the ER and ET on the effectiveness of Contractor's remedial measures. 	 Confirm receipt of notification of exceedance in writing; In consultation with the ET and IEC, agree with the Contractor on the remedial measures to be implemented; Supervise the implementation of remedial measures; If exceedance continues, consider what portion of the work is responsible and instruct the Contractor to stop that portion of work until the exceedance is abated. 	 Identify source(s) and investigate the causes of exceedance; Take immediate action to avoid further exceedance; Submit proposals for remedial measures to the ER with a copy to the IEC and ET within three working days of notification; Implement the agreed proposals; Revise and resubmit proposals if problem still not under control; Stop the relevant portion of works as determined by the ER until the exceedance is abated. 					

Appendix I Event Action Plan

Event and Action Plan for Construction Noise Monitoring

FMENT		ACT	ΓΙΟΝ	
EVENT	ET	IEC	ER	Contractor
Exceedance of Action Level	 Notify the Contractor, IEC and ER; Discuss with the ER, IEC and Contractor on the remedial measures required; and Increase monitoring frequency to check mitigation effectiveness. 	 Review the investigation results submitted by the contractor; and Review and advise the ET and ER on the effectiveness of the remedial measures proposed by the Contractor. 	 Confirm receipt of notification of complaint in writing; Review and agree on the remedial measures proposed by the Contractor; and Supervise implementation of remedial measures. 	 Investigate the complaint and propose remedial measures; Report the results of investigation to the IEC, ET and ER; Submit noise mitigation proposals to the ER with copy to the IEC and ET within 3 working days of notification; and Implement noise mitigation proposals.
Exceedance of Limit Level	 Notify the Contractor, IEC, EPD and ER; Repeat measurement to confirm findings; Increase monitoring frequency; Carry out analysis of Contractor's working procedures to determine possible mitigation to be implemented; Arrange meeting with the IEC and ER to discuss the remedial measures to be taken; Inform IEC, ER and EPD the causes and actions taken for the exceedances; Review the effectiveness of Contractor's remedial measures and keep IEC, EPD and ER informed of the results; and If exceedance stops, cease additional monitoring. 	 Check monitoring data submitted by the ET; Check the Contractor's working method; Discuss with the ER, ET and Contractor on the potential remedial measures; and Review and advise the ET and ER on the effectiveness of the remedial measures proposed by the Contractor. 	 Confirm receipt of notification of exceedance in writing; In consultation with the ET and IEC, agree with the Contractor on the remedial measures to be implemented; Supervise the implementation of remedial measures; and If exceedance continues, consider what portion of the work is responsible and instruct the Contractor to stop that portion of work until the exceedance is abated. 	 Identify source and investigate the causes of exceedance; Take immediate action to avoid further exceedance; Submit proposals for remedial measures to the ER with copy to the IEC and ET within 3 working days of notification; Implement the agreed proposals; Revise and resubmit proposals if problem still not under control; and Stop the relevant portion of works as determined by the ER until the exceedance is abated.

Appendix I Event Action Plan

Event and Action Plan for Continuous Noise Monitoring

EVENT		ACTI	ON	
EVENT	ET	IEC	ER	CONTRACTOR
Action/Limit Level	1. Identify source; 2. Repeat measurement. If two consecutive measurements exceed Action/Limit Level, the exceedance is then confirmed; 3. If exceedance is confirmed, notify IEC, ER and Contractor; 4. Investigate the cause of exceedance and ckeck Contractor's working procedures to determine possible mitigation to be implemented; 5. Discuss jointly with the IEC, ER and Contractor and formulate remedial measures; and 6. Assess effectiveness of Contractor's remedial actions and keep IEC and ER informed of the results.	 Check monitoring data submitted by the Works Contract 1123 ET; Check the Contractor's working method; Discuss with the ER, Works Contract 1123 ET and Contractor on the potential remedial measures; and Review and advise the Works Contract 1123 ET and ER on the effectiveness of the remedial measures proposed by the Contractor. 	1. Confirm receipt of notification of exceedance in writing; 2. In consultation with the Works Contract 1123 ET and IEC, agree with the Contractor on the remedial measures to be implemented; 3. Ensure the proper implementation of remedial measures; and 4. If exceedance continues, consider what portion of the work is responsible and instruct the Contractor to stop that portion of work until the exceedance is abated.	 Identify source with the Works Contract 1123 ET; If exceedance is confirmed, investigation the cause of exceedance and take immediate action to avoid further exceedance; Submit proposals for remedial measures to the ER with copy to the IEC and ET of notification; Implement the agreed proposals; Liaise with ER to optimize the effectiveness of the agreed mitigation; Revise and resubmit proposals if problem still not under control; and Stop the relevant portion of works as determined by the ER until the exceedance is abated.

APPENDIX J

Cumulative Statistics on Complaints, Notification of Summons and Successful Prosecutions

Appendix J

Cumulative Statistics on Complaints, Notification of Summons and Successful Prosecutions

	Date	Subject	Status	Total no.	Total no.
	received			received	received since
				in this	project
				month	commencement
Environmental		Environmental Complaint No:			
complaints		CKRKTW20200717_01_C047&			
complaints	17 July 2020 (Referred by the Contractor 20 and 21 July 2020)	Details of Complaint Complaint (ref.: CKRKTW20200717_01_C047) was received by the Highway Department on 17 July 2020 and referred by Gammon Construction Limited on 20 July 2020. In addition, a related complaint (ref. CKRKTW20200721_01_C049) was also received by the Highway Department and referred by Gammon Construction Limited on 21 July 2020 regarding to the previous complaint. Those complaints related to the noise concern were detailed as follows: Details of Complaint (ref.: CKRKTW20200717 01 C047): - 有翔龍灣 5 座低層 G 室居民反映中九龍幹線工程噪音問題,尤其是深夜時間,令她不能人睡/睡得不好,請跟進。 - 她詢問為何地盤 24 小時開工? 噪音好似槌仔「探…探…探…」擊般,全日 24 小時围擾着毋須上班的她,除了工友飲茶時間,噪音會稍停一會之外,其餘時間均發出噪音,尤其是凌晨 1 時最為嚴重,導致她無法人睡。即使服食安眠藥仍然無效,醫生建議她向精神科求診,故她詢問可否向工程團隊家價。 Details of Complaint (ref.: CKRKTW20200721_01_C049): - 翔龍灣業土委員會接到居民投訴,就馬頭角豎井夜間工程的噪音,嚴重影響住戶的生活,並對住戶的健康造成極大的影響,現違附上業委會的信件,並敬請貴工程團隊盡快停止夜間工程工作。 Details of Investigation and findings According to the Contractor's information, the construction activities from 0700 – 1900 hours according to the requirement set out in the Technical Memorandum of Environmental Impact Assessment Ordinance (EIAO-TM) on 17 July 2020 at Ma Tau Kok: • Rock breaking below S6 layer (34m below ground); • Shortcrete below S6 layer (34m below ground); • Contractor at Ma Tau Kok, which included: • Acoustic sheet barrier had been erected along the site boundary; • Acoustic sheet barrier had been erected along the site boundary; • Acoustic sheet barrier had been erected along the site boundary;	Closed	3	30
		of the small opening of Access Shaft Deck which is the nearest opening from Grand Waterfront to			

Date	Subject	Status	Total no.	Total no.
received			received	received since
			in this	project
			month	commencement
	minimize the noise impact from the uncovered area			
	 of the small opening; 2 meters high of noise barrier had been provided during the pipe piling; 			
	Acoustic sheet barrier had been erected for powered mechanical equipment (hereinafter PME).			
	Furthermore, the operation of breaking and drilling was only conducted inside the access shaft with the acoustic deck which located around 34m below the ground level.			
	According to the Contractor's information, the acoustic deck was made by the sheet pile, which filled in concrete, and additional noise absorption panel was installed underneath the deck to enhance the effectiveness of the noise minimization.			
	Based on the schedule for EM&A monitoring and additional environmental monitoring at Grand Waterfront in July 2020, noise monitoring was conducted at two EM&A stations and two additional noise monitoring stations at Grand Waterfront on 14 and 20 July 2020.			
	Pursuant to the monitoring result on 14 and 20 July 2020, all readings have also complied with the noise criteria of 75 dB(A) stipulated in EIAO-TM.			
	As observed by ET's in-situ observation during the monitoring at the EM&A station, the detectable noise sources mostly came from traffic noise from To Kwa Wan Road and San Ma Tau Street. Noise from the Kowloon Bay and Ma Tau Kok works areas was also intermittently heard at E-N12a and E-N21a.			
	For the additional monitoring stations at the first and second refuge floor of Grand Waterfront, intermittence breaking noise, which mitigated by the acoustic deck, and noise from pipe piling and operated machineries were heard from the Ma Tau Kok. Besides, no breaking activity was observed on the exposed area of Ma Tau Kok.			
	Regular site inspections were conducted by ET and IEC on 15 July 2020 and by ET on 24 July 2020, breaking activity was only taken inside the Access Shaft at Ma Tau Kok and screened by the acoustic desk. The detectable noise source was coming from the intermittent underground breaking activity and pipe piling. Besides, the mitigation measures for noise were also observed during the site inspection and no adverse observation was recorded against noise.			
	As reported by the Contractor, some of the construction activities were conducted during the restricted hour on 17 July 2020, which were:			
	From 19:00 to 23:00			
	Rock breaking below S6 layer (34m below ground)			
	From 23:00 to 7:00			
	Rock Drilling below S6 layer (34m below ground)			
	Water Pumping			
	Valid Construction Noise Permit (CNP no.: GW-RE0301-20) had been granted from EPD to cover the operation time of PME from 19:00 to 07:00 on the next day by different group and conditions.			
	As reported by the Contractor, proper noise mitigation measure had conducted to comply with the listed			

	Date	Subject	Status	Total no.	Total no.
	received			received	received since
				in this	project
				month	commencement
		condition in the granted CNP, such as all opening of access shaft had covered by accustic enclosure for noise screening, the door of a tally room at the Access Shaft had closed during the nighttime works and specific ventilation fan had collected to silencers which not less than 8.9m in length.			
		From the results of the compliance check, no non-compliance was found under the conditions in the granted CNP.			
		The Contractor has revised the working location at the shaft from 23:00 in order to minimize the noise impact and the efficacy of the measure will be reviewed by the Contractor continuously.			
		It is considered that the data results at the EM&A stations and additional noise monitoring stations at the Grand Waterfront on 14 and 20 July 2020 have also complied with noise criteria stipulated in EIAO-TM. Besides, noise mitigation measure had been implemented properly by the Contractor during daily works and comply with the terms and condition under the CNP during the nighttime works. Besides, no non-compliance was found on the compliance check with PME list based on the Contractor's information. However, the mitigation measures of noise should be recommended to review each day before the commencement of and during construction.			
		Environmental Complaint No: EC-029-CKRKTW20200720_01_C048			
		Details of Complaint Complaint (ref.: Case No. #3-6363678607) was received by the Government Hotline 1823 on 15 July 2020 and referred to Highway Department and Gammon Construction Limited on 20 July 2020. The complaint related to the noise concern was detailed as follows: - 本服務處接獲多個住戶反映於 2020 年 7 月 15 日凌晨			
		時分,鄰近的中九龍幹線地盤於凌晨時分仍不間斷地 有打鑿的聲音傳入其單位,嚴重影響睡眠質素。現電 郵至相關部門,謹請路政署、屋宇署等相關部門回覆 及派人前來調查跟進。			
		Details of Investigation and findings			
	15 July 2020 (Referred by	As reported by the Contractor, some of the construction activities were conducted during the restricted hours on 15 July 2020, which were:			
	the Contractor	From 19:00 to 23:00	Closed		
	on 28 July	Rock breaking below S6 layer (34m below ground)			
	2020)	From 23:00 to 7:00			
		Rock Drilling below S6 layer (34m below ground)			
		Water Pumping			
		Valid Construction Noise Permit (CNP no.: GW-RE0301-20) had been granted from EPD to cover the operation time of PME from 19:00 to 07:00 on the next day by different group and conditions.			
		As reported by the Contractor, proper noise mitigation measure had conducted to comply with the listed condition in the granted CNP, such as all opening of access shaft had covered by acoustic enclosure for noise screening, the door of a tally room at the Access Shaft had closed during the nighttime works and specific ventilation fan had collected to silencers which not less than 8.9m in length.			
Annendix I	l				FCOM

	Date	Subject	Status	Total no.	Total no.		
	received			received	received since		
				in this	project		
				month	commencement		
	4 May 2020 (Referred by the Contractor on 30 July 2020)	From the results of the compliance check, no non-compliance was found under the conditions in the granted CNP. The Contractor has revised the working location at the shaft which near the Grand Waterfront from 23:00 in order to minimize the noise impact and the efficacy of the measure will be reviewed by the Contractor continuously. It is considered that the noise mitigation measure had been implemented properly by the Contractor to comply with the terms and condition under the CNP during the nighttime works. Besides, no non-compliance was found on the compliance check with PME list based on the Contractor's information. However, the mitigation measures of noise should be reviewed each day before the commencement of and during construction. Environmental Complaint No: EC-030-CKRKTW20200730_01_C050 Details of Complaint Complaint (EPD ref.: EP3/K10/RE/00009554-20) was received by Environmental Protection Department on 4 May 2020 and referred to Gammon Construction Limited on 30 July 2020. The complaint related to the noise concern was detailed as follows: - Complaint of construction Noise arising from the construction site which caused noise nuisance affecting the nearby residents during the day time in particular general holidays. - Please ensure the work fulfil the relevant environmental legislation and conditions stipulated in the valid construction noise permit. - Please implement practicable environmental measures to minimize the construction noise affecting the nearby residents.	Under				
		Details of Investigation and findings					
		This complaint will be followed up in next reporting period.					
Notification of		<u>-</u>		0	0		
summons					,		
Successful				0	0		
prosecutions		-		U	U		

APPENDIX K

Waste Flow Table

Appendix K Monthly Summary Waste Flow Table

Monthly Summary Waste Flow Table for 2020

Month -		Actual Quantities of Inert C&D Materials Generated Monthly (Note 1)											Actual Quantities of Non-inert C&D Materials (i.e. C&D Wastes) Generated Monthly				Actual Quantities of Contaminated Soil Monthly		Actual Quantities of Land-based Sediment Monthly		Actual Quantities of Marine-based sediment Monthly			
	Generated					Disposed				Reused			Recycled		Disposed		Reused	Reused	Disposed		Disposed			
	Fill Artificial Material			Total	Disposed as Public		Disposed	Total	Reused in	Reused in	Total		Paper/			General	B I'm	Reused in the Contract	Site		Disposed at Designated Site			
	Soil and Rock	Broken Concrete	Asphalt	Building Derbis	Quantity Generated	Fills at TKO137	Fills at	as Public Fills at CWPFBP	Quantity Disposal	the Contract	Other Projects	Quantity Reused	Metals	cardboard packaging (Note 3)	Plastics	Chemical Waste	Refuse (Note 2)	Reused in the Contract	Type 1 (Cat. L)	Type 1 (Cat. M _p)	Type 2 (Cat. M _f , Cat. H)	Type 1 (Cat. L, Cat. M _p)	Type 2 (Cat. M _f , Cat. H, Cat. H _p)	Type 3 (Cat. H _f)
Unit	('000m ³)	('000m ³)	('000m ³)	('000m ³)	('000m ³)	('000m ³)	('000m ³)	('000m ³)	('000m ³)	('000m ³)	('000m ³)	('000m ³)	('000Kg)	('000Kg)	('000Kg)	('000L)	('000Kg)	('000m ³)	('000m ³)	('000m ³)	('000m ³)	('000m ³)	('000m ³)	('000m ³)
Jan	35.394	0.008	0.000	0.000	35.402	0.000	0.031	0.000	0.031	0.000	35.371	35.371	33.130	0.180	0.000	0.000	21.510	0.000	0.000	0.000	0.000	0.000	0.309	0.000
Feb	48.036	0.000	0.023	0.000	48.058	0.000	1.065	0.000	1.065	0.000	46.993	46.993	0.000	0.000	0.000	0.000	13.800	0.000	0.000	0.000	0.000	0.724	4.126	0.000
Mar	40.020	0.008	0.000	0.000	40.029	5.760	0.024	0.000	5.784	0.000	34.245	34.245	0.000	0.214	0.000	0.000	33.740	0.000	0.000	0.000	0.000	6.496	8.543	0.000
Apr	46.955	0.003	0.002	0.000	46.960	24.984	0.895	0.000	25.879	0.000	21.081	21.081	0.000	0.172	0.000	1.400	38.070	0.000	0.000	0.000	0.000	10.151	8.900	0.000
May	46.664	0.007	0.074	0.000	46.745	35.045	5.697	0.000	40.742	0.000	6.003	6.003	0.000	0.000	0.000	0.000	36.930	0.000	0.000	0.000	0.000	6.134	1.051	0.000
Jun	63.995	0.068	0.000	0.000	64.063	42.410	17.309	0.000	59.719	0.000	4.343	4.343	0.000	0.000	0.000	0.000	46.060	0.000	0.000	0.000	0.000	0.000	0.000	0.000
SUB-TOTAL	281.064	0.094	0.099	0.000	281.257	108.199	25.021	0.000	133.220	0.000	148.036	148.036	33.130	0.566	0.000	1.400	190.110	0.000	0.000	0.000	0.000	23.505	22.929	0.000
Jul	55.313	0.008	0.000	0.000	55.321	42.107	8.908	0.000	51.015	0.000	4.306	4.306	0.000	0.000	0.000	0.000	56.340	0.000	0.000	0.000	0.000	0.000	0.000	0.000
Aug	0.000	0.000	0.000	0.000	0.000	0.000	0.000	0.000	0.000	0.000	0.000	0.000	0.000	0.000	0.000	0.000	0.000	0.000	0.000	0.000	0.000	0.000	0.000	0.000
Sep	0.000	0.000	0.000	0.000	0.000	0.000	0.000	0.000	0.000	0.000	0.000	0.000	0.000	0.000	0.000	0.000	0.000	0.000	0.000	0.000	0.000	0.000	0.000	0.000
Oct	0.000	0.000	0.000	0.000	0.000	0.000	0.000	0.000	0.000	0.000	0.000	0.000	0.000	0.000	0.000	0.000	0.000	0.000	0.000	0.000	0.000	0.000	0.000	0.000
Nov	0.000	0.000	0.000	0.000	0.000	0.000	0.000	0.000	0.000	0.000	0.000	0.000	0.000	0.000	0.000	0.000	0.000	0.000	0.000	0.000	0.000	0.000	0.000	0.000
Dec	0.000	0.000	0.000	0.000	0.000	0.000	0.000	0.000	0.000	0.000	0.000	0.000	0.000	0.000	0.000	0.000	0.000	0.000	0.000	0.000	0.000	0.000	0.000	0.000
TOTAL in 2018	6.289	0.462	0.408	0.121	7.282	0.000	6.010	0.000	6.010	0.000	1.272	1.272	94.284	0.120	0.017	6.600	283.760	0.000	0.000	0.000	0.000	0.000	2.417	0.000
TOTAL in 2019	187.465	0.023	3.686	0.000	191.174	0.000	3.801	0.000	3.801	27.868	159.505	187.373	275.583	1.888	1.259	11.600	436.940	0.000	0.000	0.000	0.000	0.000	13.455	4.977
TOTAL in 2020	336.377	0.102	0.099	0.000	336.578	150.306	33.929	0.000	184.235	0.000	152.342	152.342	33.130	0.566	0.000	1.400	246.450	0.000	0.000	0.000	0.000	23.505	22.929	0.000
CUMULATIVE TOTAL	530.131	0.587	4.193	0.121	535.034	150.306	43.740	0.000	194.046	27.868	313.119	340.987	402.997	2.574	1.276	19.600	967.150	0.000	0.000	0.000	0.000	23.505	38.801	4.977

Notes:

^{1.} Assume the density of fill is 2 ton/m³.

^{2.} Refuse disposed to NENT landfill.